A. Preliminaries

In this section we present additional notation, definitions, properties, (known) theorems, corollaries, and lemmas that are useful when we prove theorems later.

Let $H^t := (S_0, A_0, R_0, S_1, \dots, S_{t-1}, A_{t-1}, R_{t-1}, S_t)$ be the first t transitions in the episode H. We call H^t a partial trajectory of length t. Notice that we use subscripts on trajectories to denote the trajectory's index in D and superscripts to denote partial trajectories— H_i^t is the first t transitions of the i^{th} trajectory in D. Let \mathcal{H}^t be the set of all possible partial trajectories of length t.

For all $(\pi, s) \in \Pi \times S$, let $\operatorname{supp}_s(\pi)$ be the set of actions that have non-zero probability when the policy π is used to select an action in state s, i.e., $\operatorname{supp}_s(\pi) \coloneqq \{a \in \mathcal{A} : \pi(a|s) \neq 0\}$. Similarly, let $\operatorname{supp}(\pi, t) \coloneqq \{h^t \in \mathcal{H}^t : \operatorname{Pr}(H^t = h^t|\pi) \neq 0\}$.

Later we will need to bound terms like $\rho_t^i R_t^i$ for some t and i. Notice that even if $\rho_t^i < \beta$, it is possible for $\rho_t^i R_t^i > \beta r_{\text{max}}$ if r_{max} is negative, since ρ_t^i could be zero. Additionally, sometimes we may deal with r_{max} terms and other times $r_{\text{max}}^{\text{model}}$. To avoid explicitly handling these cases, we will bound terms using loose bounds that depend on a new term: $r_{\text{max}}^* \coloneqq \max\{|r_{\text{min}}|, |r_{\text{max}}|, |r_{\text{min}}^{\text{model}}|, |r_{\text{max}}^{\text{model}}|\}$.

Definition 1 (Almost Sure Convergence). A sequence of random variables, $(X_n)_{n=1}^{\infty}$, converges almost surely to the random variable X if

$$\Pr\left(\lim_{n \to \infty} X_n = X\right) = 1.$$

We write $X_n \xrightarrow{\text{a.s.}} X$ to denote that the sequence $(X_n)_{n=1}^{\infty}$ convergences almost surely to X.

Definition 2. Let θ be a real number and $(\hat{\theta}_n)_{n=1}^{\infty}$ be an infinite sequence of random variables. We call $\hat{\theta}_n$ a (strongly) **consistent estimator** of θ if and only if $\hat{\theta}_n \xrightarrow{a.s.} \theta$.

Notice that an estimator being unbiased does *not* mean that it is also strongly consistent—estimators can be any combination of biased/unbiased and consistent/inconsistent. Next we present several known properties of almost sure convergence (Mittelhammer, 1996, Section 5.5).

Property 1. [Continuous mapping theorem] $X_n \xrightarrow{a.s.} X$ implies that $f(X_n) \xrightarrow{a.s.} f(X)$ for every continuous function f.

Property 2. Let X_n and Y_n be sequences of random variables and X and Y be random variables. If $X_n \xrightarrow{a.s.} X$, $Y_n \xrightarrow{a.s.} Y$, and if $\Pr(Y = 0) = 0$, then $\frac{X_n}{Y_n} \xrightarrow{a.s.} \frac{X}{Y}$.

Property 3. If $\{X_n^i\}_{i=1}^m$ are $m < \infty$ sequences of random variables such that $X_n^i \xrightarrow{a.s.} X^i$ for all $i \in \{1, \ldots, m\}$, then $\sum_{i=1}^m X_n^i \xrightarrow{a.s.} \sum_{i=1}^m X^i$.

We will require an additional property of almost sure convergence that is similar to Property 3, but which allows for the sum over a countably infinite number of sequences of random variables, i.e., $m = \infty$. In order to establish this property we begin with Lebesgue's dominated convergence theorem:

Theorem 3 (Lebesgue's Dominated Convergence Theorem). Let $(f_n)_{n=1}^{\infty}$ be a sequence of integrable functions that converges almost everywhere to a real-valued measurable function f. If there exists an integrable function⁹ g such that $|f_n| \leq g$ for all n, then

$$\lim_{n \to \infty} \int f_n \, d\mu = \int f \, d\mu.$$

Proof. See the work of (Bartle, 2014, Theorem 5.6). \Box

Next we use Lebesgue's dominated convergence theorem to show conditions under which we can reverse the order of a limit and an infinite summation:

Lemma 1. Let $\{x_n^i\}_{i=0}^{\infty}$ be a countably infinite number of real-valued sequences indexed by i, such that $\lim_{n\to\infty} x_n^i = x^i$ for all $i \in \mathbb{N}_{\geq 0}$. If there exists a function $g: \mathbb{N}_{\geq 0} \to \mathbb{R}$ such that $|x_n^i| \leq g(i)$ for all $n \in \mathbb{N}_{>0}$ and $i \in \mathbb{N}_{\geq 0}$, and $\sum_{i=0}^{\infty} g(i) < \infty$, then

$$\lim_{n \to \infty} \sum_{i=0}^{\infty} x_n^i = \sum_{i=0}^{\infty} \lim_{n \to \infty} x_n^i.$$

Proof. We apply Lebesgue's dominated convergence theorem (Theorem 3), where for all $(n, i) \in \mathbb{N}_{>0} \times \mathbb{N}_{\geq 0}$, $f_n(i) = X_n^i$, $f(i) = x^i$, and μ is the counting measure on the measure space $(\mathbb{N}_{\geq 0}, \mathcal{P}(\mathbb{N}_{\geq 0}))$, where $\mathcal{P}(\mathbb{N}_{\geq 0})$ is the power set of $\mathbb{N}_{\geq 0}$.

We can now establish our desired property about almost sure convergence:

Property 4. Let $\{X_n^i\}_{i=0}^{\infty}$ be a countably infinite number of sequences of random variables such that $X_n^i \xrightarrow{a.s.} X^i$ for all $i \in \mathbb{N}_{\geq 0}$. If there exists a function $g : \mathbb{N}_{\geq 0} \to \mathbb{R}$ such that $|X_n^i| \leq g(i)$ surely for all $(n, i) \in \mathbb{N}_{>0} \times \mathbb{N}_{\geq 0}$, and $\sum_{i=0}^{\infty} g(i) < \infty$, then $\sum_{i=0}^{\infty} X_n^i \xrightarrow{a.s.} \sum_{i=0}^{\infty} X^i$.

⁹To conform to standard notations elsewhere, here we reuse the symbol g, which was previously used to denote the return of a trajectory, g(H). The two uses of g are sufficiently dissimilar that this reuse should not cause confusion.

Proof.

$$\Pr\left(\lim_{n\to\infty}\sum_{i=0}^{\infty}X_{n}^{i}=\sum_{i=0}^{\infty}X^{i}\right)$$

$$\stackrel{(a)}{\geq}\Pr\left(\bigcap_{i=0}^{\infty}\left(\lim_{n\to\infty}X_{n}^{i}=X^{i}\right)\bigcap\underbrace{\left(\sum_{i=0}^{\infty}\lim_{n\to\infty}X_{n}^{i}=\sum_{i=0}^{\infty}X^{i}\right)}_{(b)}\right)$$

$$\stackrel{(c)}{=}\Pr\left(\bigcap_{i=0}^{\infty}\left(\lim_{n\to\infty}X_{n}^{i}=X^{i}\right)\bigcap\underbrace{\left(\bigcap_{i=0}^{\infty}\left(\lim_{n\to\infty}X_{n}^{i}=X^{i}\right)\right)}_{(d)}\right)$$

$$=\Pr\left(\bigcap_{i=0}^{\infty}\left(\lim_{n\to\infty}X_{n}^{i}=X^{i}\right)\right)$$

$$=1-\Pr\left(\underbrace{\bigcup_{i=0}^{\infty}\left(\lim_{n\to\infty}X_{n}^{i}\neq X^{i}\right)}_{(c)}\right)$$

$$=1.$$

where (a) comes from Lemma 1 which ensures that

$$\bigcap_{i=0}^{\infty} \left(\lim_{n \to \infty} X_n^i = X^i \right) \implies \left(\lim_{n \to \infty} \sum_{i=0}^{\infty} X_n^i = \sum_{i=0}^{\infty} \lim_{n \to \infty} X_n^i \right),$$

(c) holds because (d) \implies (b), and (e) has zero measure because it is the countable union of zero measure sets by the assumption that $X_n^i \xrightarrow{\text{a.s.}} X^i$ for all $i \in \mathbb{N}_{\geq 0}$. \Box

Next we show that if a sequence of random variables, X_n , converges almost surely to a random variable, X, then the expected value of X_n converges to the expected value of X.

Lemma 2. If $(X_i)_{i=1}^{\infty}$ is a sequence of uniformly bounded real-valued random variables and if $X_n \xrightarrow{a.s.} X$, then $\lim_{n\to\infty} \mathbf{E}[X_n] = \mathbf{E}[X].$

Proof. Let X_n (for all n) and X be random variables on the probability space (Ω, Σ, P) and let $\mathcal{A} = \{\omega \in \Omega : \lim_{n \to \infty} X_n = X\}$. Then:

$$\lim_{n \to \infty} \mathbf{E} [X_n] = \lim_{n \to \infty} \int_{\Omega} X_n dP$$
$$\stackrel{(a)}{=} \int_{\Omega} \lim_{n \to \infty} X_n dP$$
$$= \underbrace{\int_{\mathcal{A}} \lim_{n \to \infty} X_n dP}_{(b)} + \underbrace{\int_{\Omega \setminus \mathcal{A}} \lim_{n \to \infty} X_n dP}_{(c)},$$

where (a) comes from the bounded convergence theorem. For term (b), notice that for all $\omega \in \mathcal{A}$, $\lim_{n\to\infty} X_n = X$. For term (c), notice that by the assumption that $X_n \xrightarrow{\text{a.s.}} X$, we have that $\Omega \setminus \mathcal{A}$ has measure zero. So:

$$\lim_{n \to \infty} \mathbf{E} [X_n] = \int_{\mathcal{A}} X dP$$
$$= \int_{\mathcal{A}} X dP + \int_{\Omega \setminus \mathcal{A}} X dP$$
$$= \mathbf{E} [X].$$

Next we present a lemma that relates almost sure convergence of estimators to mean squared error. Let $\hat{\theta}$ be an estimator of θ . Recall that:

$$MSE(\hat{\theta}, \theta) \coloneqq \mathbf{E}\left[(\hat{\theta} - \theta)^2\right].$$

We show that a sequence, $(X_n)_{n=1}^{\infty}$ converges almost surely to X if and only if $\lim_{n\to\infty} MSE(X_n, X) = 0$.

Lemma 3. If $(X_i)_{i=1}^{\infty}$ is a sequence of uniformly bounded real-valued random variables, then $X_n \xrightarrow{a.s.} X$ if and only if $\lim_{n\to\infty} MSE(X_n, X) = 0$.

Proof. We show each direction separately. First we show that $X_n \xrightarrow{\text{a.s.}} X$ implies $\lim_{n \to \infty} \text{MSE}(X_n, X) = 0$.

$$MSE(X_n, X) = \mathbf{E}[(X_n - X)^2]$$
$$= \mathbf{E}[Y_n],$$

where $Y_n := (X_n - X)^2$. By the continuous mapping theorem we have that $Y_n \xrightarrow{\text{a.s.}} (X - X)^2 = 0$. So, by Lemma 2 (applied to $\mathbf{E}[Y_n]$) we have that

$$\lim_{n \to \infty} \mathrm{MSE}(X_n, X) = \mathbf{E}[0]$$
$$= 0.$$

Next we show the other direction: that $\lim_{n\to\infty} MSE(X_n, X) = 0$ implies $X_n \xrightarrow{a.s.} X$. Let X and all X_n be random variables on the probability space $(\Omega, \Sigma, P), \mathcal{A} = \{\omega \in \Omega : \lim_{n\to\infty} MSE(X_n, X) = 0\},$ and $\mathcal{B} = \{\omega \in \mathcal{A} : \lim_{n\to\infty} X_n \neq X\}$. If $\lim_{n\to\infty} MSE(X_n, X) = 0$, then by the definition of MSE we have that:

$$0 = \lim_{n \to \infty} \int_{\Omega} (X_n - X)^2 \, dP$$

$$\stackrel{(a)}{=} \int_{\Omega} \left(\lim_{n \to \infty} X_n - X \right)^2 \, dP$$

$$= \underbrace{\int_{\mathcal{B}} \left(\lim_{n \to \infty} X_n - X \right)^2 \, dP}_{(b)}$$

$$+ \underbrace{\int_{\mathcal{A} \setminus \mathcal{B}} \left(\lim_{n \to \infty} X_n - X \right)^2 \, dP}_{(c)}$$

$$+ \underbrace{\int_{\Omega \setminus \mathcal{A}} \left(\lim_{n \to \infty} X_n - X \right)^2 \, dP}_{(d)},$$

where we get (a) by using the bounded convergence theorem to pass the limit inside the integral and the fact that $(X_n - X)^2$ is a continuous function of X_n to then move the limit to the X_n term. Notice that (b), (c), and (d) are all positive, and so they must all be zero for the equality with zero to hold. We have that (d) is necessarily zero due to the definition of \mathcal{A} and our assumption that $\lim_{n\to\infty} MSE(X_n, X) = 0$. Similarly, (c) is zero because, from the definition of \mathcal{B} , $\mathcal{A} \setminus \mathcal{B}$ causes $\lim_{n\to\infty} X_n = X$. However, in (b), by the definition of \mathcal{B} , $\lim_{n\to\infty} X_n - X$ is non-zero, and so for the equality with zero to hold, \mathcal{B} must have measure zero. That is, $Pr(\lim_{n\to\infty} X_n \neq X) = 0$, and thus $Pr(\lim_{n\to\infty} X_n = X) = 1$.

Next we show that if two sequences of random variables converge to the same random variable, then any sequence of random variables bounded between the two sequences must also converge to the same random variable.

Lemma 4. If $X_n \xrightarrow{a.s.} X$, $Z_n \xrightarrow{a.s.} X$, and for all $n, X_n \leq Y_n \leq Z_n$, then $Y_n \xrightarrow{a.s.} X$.

Proof.

$$\Pr\left(\lim_{n \to \infty} Y_n = X\right) = \Pr\left(\left(\lim_{n \to \infty} Y_n \le X\right)\right)$$
(6)
$$\bigcap\left(\lim_{n \to \infty} Y_n \ge X\right)\right)$$

Since

$$\Pr\left(\lim_{n \to \infty} Y_n \ge X\right) \ge \Pr\left(\lim_{n \to \infty} X_n \ge X\right)$$
$$\ge \Pr\left(\lim_{n \to \infty} X_n = X\right)$$
$$=1,$$

and

$$\Pr\left(\lim_{n \to \infty} Y_n \le X\right) \ge \Pr\left(\lim_{n \to \infty} Z_n \le X\right)$$
$$\ge \Pr\left(\lim_{n \to \infty} Z_n = X\right)$$
$$=1,$$

we have that (6) is the probability of the joint occurance of two probability one events, and so

$$\Pr\left(\lim_{n \to \infty} Y_n = X\right) = 1.$$

Next we show that if the difference between two sequences converges almost surely to zero, then we can substitute one sequence for the other as an input to a continuous function without changing the almost sure convergence properties of the function:

Lemma 5. If f is a continuous function, $f(X_n) \xrightarrow{a.s.} X$, and $Y_n - X_n \xrightarrow{a.s.} 0$, then $f(Y_n) \xrightarrow{a.s.} X$.

Proof.

$$\Pr\left(\lim_{n \to \infty} f(Y_n) = X\right) = \Pr\left(\lim_{n \to \infty} f(Y_n - X_n + X_n) = X\right)$$

$$\stackrel{\text{(a)}}{=} \Pr\left(f\left(\lim_{n \to \infty} Y_n - X_n + X_n\right) = X\right)$$

$$\stackrel{\text{(b)}}{\geq} \Pr\left(\left(\lim_{n \to \infty} Y_n - X_n = 0\right)\right)$$

$$\bigcap\left(f\left(\lim_{n \to \infty} X_n\right) = X\right)\right)$$

$$= \Pr\left(\left(\lim_{n \to \infty} Y_n - X_n = 0\right)\right)$$

$$\bigcap\left(\lim_{n \to \infty} f(X_n) = X\right)\right)$$

$$\stackrel{\text{(c)}}{=} 1,$$

where (a) holds because f is a continuous function, and where (b) holds because it gives sufficient conditions for the event in the line above to hold, and (c) holds because under our assumptions the two events both our with probability one. So we can conclude that $f(Y_n) \xrightarrow{\text{a.s.}} X$.

Next we review two standard forms of the strong law of large numbers.

Theorem 4 (Khintchine Strong Law of Large Numbers). Let $\{X_i\}_{i=1}^{\infty}$ be independent and identically distributed random variables. Then $(\frac{1}{n}\sum_{i=1}^{n}X_i)_{n=1}^{\infty}$ is a sequence of random variables that converges almost surely to $\mathbf{E}[X_1]$. *Proof.* See the work of Sen & Singer (1993, Theorem 2.3.13). \Box

Theorem 5 (Kolmogorov Strong Law of Large Numbers). Let $\{X_i\}_{i=1}^{\infty}$ be independent (not necessarily identically distributed) random variables. If all X_i have the same mean and bounded variance (i.e., there is a finite constant b such that for all $i \ge 1$, $\operatorname{Var}(X_i) \le b$), then $(\frac{1}{n} \sum_{i=1}^{n} X_i)_{n=1}^{\infty}$ is a sequence of random variables that converges almost surely to $\mathbf{E}[X_1]$.

Proof. See the work of Sen & Singer (1993, Theorem 2.3.10 with Proposition 2.3.10). \Box

In Corollary 1 we present a simple extension of Kolmogorov's strong law of large numbers that we often still refer to as Kolmogorov's strong law of large numbers:

Corollary 1. Let $\{X_i\}_{i=1}^{\infty}$ be independent (not necessarily identically distributed) random variables. If all X_i have the same mean and are uniformly bounded by a finite constant b, then $(\frac{1}{n}\sum_{i=1}^{n}X_i)_{n=1}^{\infty}$ is a sequence of random variables that converges almost surely to $\mathbf{E}[X_1]$.

Proof. For all $i \in \mathbb{N}_{>0}$ we have that $|X_i| \leq b$ surely, so from Popoviciu's inequality, $\operatorname{Var}(X_i) \leq b^2$, and so we can apply Theorem 5.

We now turn to results that are more specific to reinforcement learning and off-policy policy evaluation. Lemma 6 establishes a relationship between the expected values of $\hat{r}^{\pi_e}(s, i)$ and $\hat{r}^{\pi_e}(s, A, i)$ for all *i* if *A* is generated by some policy π .

Lemma 6. Let $(\pi_e, \pi) \in \Pi^2$, where $(\pi(a|s) = 0) \implies$ $(\pi_e(a|s) = 0)$ for all $(a, s) \in \mathcal{A} \times \mathcal{S}$. Then for all $(s, i) \in \mathcal{S} \times \mathbb{N}_{>0}$,

$$\hat{r}^{\pi_e}(s,i) = \mathbf{E}\left[\frac{\pi_e(A|s)}{\pi(A|s)}\hat{r}^{\pi_e}(s,A,i) \middle| A \sim \pi\right].$$

all $(s,i) \in \mathcal{S} \times \{1,\ldots,n\}$:

$$\begin{split} \hat{r}^{\pi_e}(s,i) &\coloneqq \sum_{a \in \mathcal{A}} \pi_e(a|s) \hat{r}^{\pi_e}(s,a,i) \\ &= \sum_{a \in \text{supp}_s(\pi_e)} \pi_e(a|s) \hat{r}^{\pi_e}(s,a,i) \\ &\stackrel{\text{(a)}}{=} \sum_{a \in \text{supp}_s(\pi)} \pi_e(a|s) \hat{r}^{\pi_e}(s,a,i) \\ &= \sum_{a \in \text{supp}_s(\pi)} \frac{\pi(a|s)}{\pi(a|s)} \pi_e(a|s) \hat{r}^{\pi_e}(s,a,i) \\ &= \sum_{a \in \text{supp}_s(\pi)} \pi(a|s) \frac{\pi_e(a|s)}{\pi(a|s)} \hat{r}^{\pi_e}(s,a,i) \\ &= \mathbf{E} \left[\frac{\pi_e(A|s)}{\pi(A|s)} \hat{r}^{\pi_e}(s,A,i) \middle| A \sim \pi \right]. \end{split}$$

where (a) holds by the assumption that $(\pi(a|s) = 0) \implies$ $(\pi_e(a|s) = 0)$ for all $(a, s) \in \mathcal{A} \times \mathcal{S}$.

Corollary 2 extends Lemma 6 to show a relationship between $\hat{v}^{\pi_e}(s)$ and the expected value of $\hat{q}^{\pi_e}(s, A, i)$ if A is generated by some policy π :

Corollary 2. Let $(\pi_e, \pi) \in \Pi^2$, where $(\pi(a|s) = 0) \implies$ $(\pi_e(a|s) = 0)$ for all $(a, s) \in \mathcal{A} \times \mathcal{S}$. Then for all $s \in \mathcal{S}$,

$$\hat{v}^{\pi_e}(s) = \mathbf{E}\left[\frac{\pi_e(A|s)}{\pi(A|s)}\hat{q}^{\pi_e}(s,A)\middle|A \sim \pi\right]$$

Proof. We have from Lemma 6 that for all $i \in \mathbb{N}_{\geq 0}$,

$$\hat{r}^{\pi_e}(s,i) = \mathbf{E} \left[\frac{\pi_e(A|s)}{\pi(A|s)} \hat{r}^{\pi_e}(s,A,i) \middle| A \sim \pi \right]$$

Summing both sides over t and multiplying by γ^t we have that:

$$\underbrace{\sum_{t=0}^{\infty} \gamma^t \hat{r}^{\pi_e}(s,t)}_{=\hat{v}^{\pi_e}(s)} = \sum_{t=0}^{\infty} \gamma^t \mathbf{E} \left[\frac{\pi_e(A|s)}{\pi(A|s)} \hat{r}^{\pi_e}(s,A,t) \middle| A \sim \pi \right]$$

$$\hat{v}^{\pi_e}(s) = \mathbf{E} \left[\frac{\pi_e(A|s)}{\pi(A|s)} \underbrace{\sum_{t=0}^{\infty} \gamma^t \hat{r}^{\pi_e}(s, A, t)}_{=\hat{q}^{\pi_e}(s, A)} \middle| A \sim \pi \right]$$
$$= \mathbf{E} \left[\frac{\pi_e(A|s)}{\pi(A|s)} \hat{q}^{\pi_e}(s, A) \middle| A \sim \pi \right].$$

Proof. First, recall from the definition of $\hat{r}^{\pi}(s,t)$ that for

Before presenting the next theorem, notice that we can express the DR estimator, (1), as $DR(D) = \frac{1}{n} \sum_{i=1}^{n} DR_i(D)$

if

$$\begin{aligned} \mathrm{DR}_i(D) &\coloneqq \sum_{t=0}^{\infty} \gamma^t \rho_t^i R_t^{H_i} \\ &- \sum_{t=0}^{\infty} \gamma^t \left(\rho_t^i \hat{q}^{\pi_e} \left(S_t^{H_i}, A_t^{H_i} \right) - \rho_{t-1}^i \hat{v}^{\pi_e} \left(S_t^{H_i} \right) \right). \end{aligned}$$

Lemma 7 gives conditions under which the DR estimator is an unbiased estimator of $v(\pi_e)$ when using only one trajectory. This lemma is the bulk of the proof that the full DR estimator is unbiased—we have placed it in a separate lemma because it is also a useful result when showing that the DR estimator is strongly consistent.

Lemma 7. If Assumption 2 holds then $\mathbf{E}[DR_i(D)] = v(\pi_e)$ for all $i \in \{1, ..., n\}$.

Proof. Recall that

$$DR_i(D) \coloneqq \sum_{t=0}^{\infty} \gamma^t \rho_t^i R_t^{H_i} - \sum_{t=0}^{\infty} \gamma^t \left(\rho_t^i \hat{q}^{\pi_e} \left(S_t^{H_i}, A_t^{H_i} \right) - \rho_{t-1}^i \hat{v}^{\pi_e} \left(S_t^{H_i} \right) \right).$$

First, notice that $\sum_{t=0}^{\infty} \gamma^t \rho_t^{H_i} R_t^{H_i}$ is the *per-decision importance sampling* (PDIS) estimator, which is known to be an unbiased estimator of $v(\pi_e)$ (Precup et al., 2000; Thomas, 2015b). So, we need only show that the remaining terms in the definition of $\text{DR}_i(D)$ have expected value zero, i.e., that

$$\mathbf{E}\left[\sum_{t=0}^{\infty}\gamma^{t}\rho_{t}^{i}\hat{q}^{\pi_{e}}\left(S_{t}^{H_{i}},A_{t}^{H_{i}}\right)\right] = \mathbf{E}\left[\sum_{t=0}^{\infty}\gamma^{t}\rho_{t-1}^{i}\hat{v}^{\pi_{e}}\left(S_{t}^{H_{i}}\right)\right].$$

By Corollary 2 (which requires Assumption 2) we have that

$$\begin{split} \mathbf{E} & \left[\sum_{t=0}^{\infty} \gamma^{t} \rho_{t-1}^{i} \hat{v}^{\pi_{e}} \left(S_{t}^{H_{i}} \right) \right] \\ = & \mathbf{E} \left[\sum_{t=0}^{\infty} \gamma^{t} \rho_{t-1}^{i} \frac{\pi_{e} \left(A_{t}^{H_{i}} | S_{t}^{H_{i}} \right)}{\pi_{i} \left(A_{t}^{H_{i}} | S_{t}^{H_{i}} \right)} \hat{q}^{\pi_{e}} \left(S_{t}^{H_{i}}, A_{t}^{H_{i}} \right) \right] \\ = & \mathbf{E} \left[\sum_{t=0}^{\infty} \gamma^{t} \rho_{t}^{i} \hat{q}^{\pi_{e}} \left(S_{t}^{H_{i}}, A_{t}^{H_{i}} \right) \right]. \end{split}$$

For completeness, next we show formally the obvious result that Assumption 2 implies that partial trajectories that occur under the evaluation policy must occur under the behavior policy. **Lemma 8.** Assumption 2 implies that if $Pr(H^t = h^t | \pi_i) = 0$, then $Pr(H^t = h^t | \pi_e) = 0$ for all $i \in \{1, ..., n\}$, $h^t := (s_0, a_0, r_0, s_1, ..., s_{t-1}, a_{t-1}, r_{t-1}, s_t) \in \mathcal{H}^t$, and $0 \le t < \infty$.

Proof. If t = 0 then $h^t = (s_0)$, which does not depend on the policy, so clearly if $Pr(H^0 = h^0 | \pi_i) = 0$ then $Pr(H^0 = h^0 | \pi_e) = 0$. Hereafter we assume $1 \le t < \infty$. Notice that for any $\pi \in \Pi$,

$$\begin{aligned} &\Pr(H^{t} = h^{t} | \pi) \\ &\stackrel{\textbf{(a)}}{=} \Pr(S_{0} = s_{0}) \Pr(A_{0} = a_{0} | S_{0} = s_{0}, \pi) \\ & \times \left(\prod_{i=1}^{t-1} \Pr(S_{i} = s_{i} | S_{i-1} = s_{i-1}, A_{i-1} = a_{i-1}) \right) \\ & \times \Pr(R_{i-1} = r_{i-1} | S_{i-1} = s_{i-1}, A_{i-1} = a_{i-1}, S_{i} = s_{i}) \\ & \times \Pr(A_{i} = a_{i} | S_{i} = s_{i}, \pi) \right) \\ & \times \Pr(S_{t} = s_{t} | S_{t-1} = s_{t-1}, A_{t-1} = a_{t-1}) \\ & \times \Pr(R_{t-1} = r_{t-1} | S_{t-1} = s_{t-1}, A_{t-1} = a_{t-1}, S_{t} = s_{t}) \\ & \stackrel{\textbf{(b)}}{=} d_{0}(s_{0}) \pi(a_{0} | s_{0}) P(s_{t} | s_{t-1}, a_{t-1}) R(r_{t-1} | s_{t-1}, a_{t-1}, s_{t}) \\ & \times \prod_{i=1}^{t-1} P(s_{i} | s_{i-1} a_{i-1}) R(r_{i-1} | s_{i-1}, a_{i-1}, s_{i}) \pi(a_{i} | s_{i}). \end{aligned}$$

where (a) comes from repeated application of the rule that, for any random variables X and Y, Pr(X = x, Y = y) =Pr(X = x) Pr(Y = y | X = x) and the Markov property for state transitions, actions, and rewards, and (b) comes from the definitions of d_0, π, R and P in MDPNv1.

So, if $\Pr(H_t = h_t | \pi_i) = 0$, then one of the terms in the product above (using π_i for π) must be zero. If that term is not a π_i term, then it also shows up in $\Pr(H_t = h_t | \pi_e)$, and so $\Pr(H_t = h_t | \pi_e) = 0$. If the term is a π_i term, then by Assumption 2, the corresponding π_e term must also be zero, and so $\Pr(H_t = h_t | \pi_i) = 0$.

Next, recall the known result that the ratio of partial trajectory probabilities under two different policies can be written in terms of the two policies:

Lemma 9. Let π_e and π_b be any two policies and $t \in \mathbb{N}_{>0}$. Let h_t be any history of length t that has non-zero probability under π_b , i.e., $\Pr(H_t = h_t | \pi_b) \neq 0$. Then

$$\frac{\Pr(H_t = h_t | \pi_e)}{\Pr(H_t = h_t | \pi_b)} = \prod_{i=0}^{t-1} \frac{\pi_e(a_i | s_i)}{\pi_b(a_i | s_i)}$$

Proof. See the works of (Precup et al., 2000) or (Thomas, 2015b, Lemma 1). \Box

Next we establish Lemma 10, which states that we can use importance sampling to generate unbiased estimates of any

function of partial trajectories in *D*. Recall that whenever we write H_i (or H_i^t) we always mean a trajectory generated by π_i , so $H_i \sim \pi_i$.

Lemma 10. If Assumption 2 holds, then for all $(t,i) \in \mathbb{N}_{>-1} \times \{1,\ldots,n\}$:

$$\mathbf{E}[\rho_t^i f(H_i^{t+1})] = \mathbf{E}[f(H^{t+1})|H^{t+1} \sim \pi_e]$$

for any real-valued function f.

Proof. If t = -1 then $H^{t-1} = (S_0)$, which does not depend on the policy, so the result is immediate. If $t \ge 0$:

$$\begin{split} \mathbf{E}[\rho_t^i f(H_i^{t+1})] = & \mathbf{E}\left[\prod_{j=0}^t \frac{\pi_e\left(A_j^{H_i}|S_j^{H_i}\right)}{\pi_i\left(A_j^{H_i}|S_j^{H_i}\right)} f(H_i^{t+1})\right] \\ \stackrel{(a)}{=} & \mathbf{E}\left[\frac{\Pr\left(H_i^{t+1} = h_i^{t+1} | \pi_e\right)}{\Pr\left(H_i^{t+1} = h_i^{t+1} | \pi_i\right)} f(H_i^{t+1})\right] \\ & = \sum_{\mathrm{supp}(\pi_i, t+1)} \Pr\left(H^{t+1} = h^{t+1} | \pi_e\right) \\ & \times \frac{\Pr\left(H^{t+1} = h^{t+1} | \pi_e\right)}{\Pr\left(H^{t+1} = h^{t+1} | \pi_e\right)} f(H^{t+1}) \\ & = \sum_{\mathrm{supp}(\pi_i, t+1)} \Pr\left(H^{t+1} = h^{t+1} | \pi_e\right) f(H^{t+1}) \\ & = \sum_{\mathrm{supp}(\pi_i, t+1)} \Pr\left(H^{t+1} = h^{t+1} | \pi_e\right) f(H^{t+1}) \\ & = \mathbf{E}[f(H^{t+1})|H^{t+1} \sim \pi_e], \end{split}$$

where (a) comes from Lemma 9 and (b) comes from Lemma 8, which requires Assumption 2. \Box

We can use Lemma 10 to show the well-known result that the expected value of an importance weight is one:

Lemma 11. For all π_i and $t \in \mathbb{N}_{\geq -1}$, if Assumption 2 holds, then $\mathbf{E}[\rho_t^i] = 1$.

Proof. This follows from Lemma 10 with $f(H^{t+1}) := 1$.

Next we establish a lemma that will be crucial to showing that the WDR estimator is strongly consistent. This lemma uses Assumptions 3 and 4, which are defined in Appendix B.3 and Appendix C respectively.

Lemma 12. For all $t \in \mathbb{N}_{\geq 0}$, let $f_t : \mathcal{H}^{t+1} \to \mathbb{R}$. If Assumption 2 holds, $f_t = 0$ for all $t \in \mathbb{N}_{\geq L}$, and either:

• Case 1: Assumptions 3 and 4 hold.

or

• Case 2: Assumption 1 holds and there is a finite f_{max} such that for all $t \in \mathbb{N}_{\geq 0}$ and $h^{t+1} \in \mathcal{H}^{t+1}$, $|f_t(h^{t+1})| < f_{max}$.

then

$$\sum_{t=0}^{\infty} \gamma^{t} \sum_{i=1}^{n} \frac{\rho_{t}^{i}}{\sum_{j=1}^{n} \rho_{t}^{j}} f_{t}(H_{i}^{t+1})$$

$$\xrightarrow{a.s.} \mathbf{E} \left[\sum_{t=0}^{\infty} \gamma^{t} f_{t}(H^{t+1}) \middle| H \sim \pi_{e} \right].$$
(7)

Proof. Let

$$X_n^t \coloneqq \sum_{i=1}^n \frac{\rho_t^i}{\sum_{j=1}^n \rho_t^j} \gamma^t f_t(H_i^{t+1}),$$

so that the left side of (7) can be written as $\sum_{t=0}^{\infty} X_n^t$. First we multiply the numerator and denominator of X_n^t by $\frac{1}{n}$ to get:

$$X_{n}^{t} = \frac{\frac{1}{n} \sum_{i=1}^{n} \gamma^{t} \rho_{i}^{t} f_{t}(H_{i}^{t+1})}{\frac{1}{n} \sum_{i=1}^{n} \rho_{i}^{t}}.$$
(8)

We will show that the numerator of (8) converges almost surely to the desired value:

$$\frac{1}{n} \sum_{i=1}^{n} \rho_t^i \gamma^t f_t(H_i^{t+1}) \xrightarrow{\text{a.s.}} \mathbf{E}[\gamma^t f_t(H^{t+1}) | H^{t+1} \sim \pi_e].$$
(9)

By Lemma 10, which relies on Assumption 2, we have that $\mathbf{E}[\rho_t^i \gamma^t f_t(H_i^{t+1})] = \mathbf{E}[\gamma^t f_t(H^{t+1})|H^{t+1} \sim \pi_e]$. Consider the two cases from the statement of the lemma:

- 1. Case 1: H_i^{t+1} is independent and identically distributed for all *i*, so $\rho_t^i \gamma^t f_t(H_i^{t+1})$ is also independent and identically distributed for all *i*. Therefore by Khintchine's strong law of large numbers, Theorem 4, we have (9).
- 2. Case 2: H_i^{t+1} are *not* necessarily identically distributed since there may be multiple behavior policies, so we cannot directly apply Khintchine's strong law of large numbers. Instead notice that ρ_t^i is bounded by β due to Assumption 1, and so $|\rho_t^i \gamma^t f_t(H_i^{t+1})| \leq \beta \gamma^t f_{\text{max}}$. So, we can apply Kolmogorov's strong law of large numbers, Corollary 1, to get (9).

Next we show that the denominator of (8) converges almost surely to one:

$$\frac{1}{n} \sum_{i=1}^{n} \rho_t^i \xrightarrow{\text{a.s.}} 1. \tag{10}$$

By Lemma 11, which relies on Assumption 2, we have that $\mathbf{E}[\rho_t^i] = 1$. Again consider the two possible settings:

- 1. Case 1: H_i^{t+1} is independent and identically distributed for all *i*, so ρ_t^i is also independent and identically distributed for all *i*. Therefore by Khintchine's strong law of large numbers we have (10).
- 2. Case 2: Since $\rho_t^i \leq \beta$, we can apply Kolmogorov's strong law of large numbers to get (10).

By applying Property 2 to (9) and (10) we have that for all $t, X_n^t \xrightarrow{\text{a.s.}} \mathbf{E} \left[\gamma^t f_t(H^{t+1}) | H^{t+1} \sim \pi_e \right]$. So,

1. Case 1: Since $X_n^t = 0$ for $t \ge L$ and by Property 3,

$$\sum_{t=0}^{\infty} X_n^t = \sum_{t=0}^{L-1} X_n^t$$
$$\xrightarrow{\text{a.s.}} \mathbf{E} \left[\sum_{t=0}^{L-1} \gamma^t f_t(H^{t+1}) \middle| H^{t+1} \sim \pi_e \right]$$
$$= \mathbf{E} \left[\sum_{t=0}^{\infty} \gamma^t f_t(H^{t+1}) \middle| H \sim \pi_e \right].$$

2. Case 2: In order to apply Property 4 we must show that there exists a function $g : \mathbb{N}_{\geq 0} \to \mathbb{R}$ such that $\sum_{t=0}^{\infty} g(t) < \infty$ and for all $n \in \mathbb{N}_{>0}$ and $t \in \mathbb{N}_{\geq 0}$, $|X_n^t| \leq g(t)$. The following definition of g satisfies these requirements:

$$g(t) \coloneqq \begin{cases} \gamma^t f_{\max} & \text{if } t < L, \\ 0 & \text{otherwise.} \end{cases}$$

That is,

$$\sum_{t=0}^{\infty} g(t) \leq \begin{cases} \frac{f_{\max}}{1-\gamma} & \text{if } \gamma < 1, \\ Lf_{\max} & \text{otherwise,} \end{cases}$$
$$< \infty,$$

since we have assumed that γ can only be 1 in the finite-horizon setting, where $L \neq \infty$. Also, $|X_n^t| = 0 = g(t)$ by definition if $t \ge L$ and if t < L then:

$$\begin{split} |X_n^t| \coloneqq \left| \sum_{i=1}^n \frac{\rho_t^i}{\sum_{j=1}^n \rho_t^j} \gamma^t f_t(H_i^{t+1}) \right| \\ \leq \gamma^t f_{\max} \sum_{i=1}^n \frac{\rho_t^i}{\sum_{j=1}^n \rho_t^j} \\ = \gamma^t f_{\max} \\ = g(t). \end{split}$$

So, by Property 4, we have (7).

Finally, we establish an extension of Lemma 12 that will facilitate its use with sequences that are not quite in the form that it is defined for:

Lemma 13. For all $t \in \mathbb{N}_{\geq 0}$, let $f_t : \mathcal{H}^t \to \mathbb{R}$. If Assumption 2 holds, $f_t = 0$ for all $t \in \mathbb{N}_{>L}$, and either:

- Case 1: Assumptions 3 and 4 hold. or
- **Case 2:** Assumption 1 holds and there is a finite f_{max} such that for all $t \in \mathbb{N}_{\geq 0}$ and $h^t \in \mathcal{H}^t$, $|f_t(h^t)| < f_{max}$.

then

$$\sum_{t=0}^{\infty} \gamma^t \sum_{i=1}^{n} \frac{\rho_{t-1}^i}{\sum_{j=1}^{n} \rho_{t-1}^j} f_t(H_i^t) \xrightarrow{a.s.} \mathbf{E} \left[\sum_{t=0}^{\infty} \gamma^t f_t(H^t) \middle| H \sim \pi_e \right]$$
(11)

Proof. By removing the first term of the sum and shifting the variable that the sum uses by one, we can rewrite the left side of (11) as

$$\frac{1}{n}\sum_{i=1}^{n}f_{0}(H_{i}^{0}) + \sum_{t=0}^{\infty}\gamma^{t}\sum_{i=1}^{n}\frac{\rho_{t}^{i}}{\sum_{j=1}^{n}\rho_{t}^{j}}\gamma f_{t+1}(H_{i}^{t+1}).$$

We have that

$$\frac{1}{n} \sum_{i=1}^{n} f_0(H_i^0) \xrightarrow{\text{a.s.}} \mathbf{E}[f_0(H^0)], \tag{12}$$

by Khintchine's strong law of large numbers in Case 1, and Kolmogorov's strong law of large numbers in Case 2 (since f_0 is bounded). Also, by Lemma 12 (where the definition of f_{t+1} in this lemma is used for f_t in our application of Lemma 12) we have that

$$\sum_{t=0}^{\infty} \gamma^{t} \sum_{i=1}^{n} \frac{\rho_{t}^{i}}{\sum_{j=1}^{n} \rho_{t}^{j}} \gamma f_{t+1}(H_{i}^{t+1})$$
$$\xrightarrow{\text{a.s.}} \mathbf{E} \left[\sum_{t=0}^{\infty} \gamma^{t+1} f_{t+1}(H^{t+1}) \middle| H \sim \pi_{e} \right].$$
(13)

So by applying Property 3 to (12) and (13) we have:

$$\frac{1}{n} \sum_{i=1}^{n} f_0(H_i^0) + \sum_{t=0}^{\infty} \gamma^t \sum_{i=1}^{n} \frac{\rho_t^i}{\sum_{j=1}^{n} \rho_t^j} \gamma f_{t+1}(H_i^{t+1})$$

$$\xrightarrow{\text{a.s.}} \mathbf{E}[f_0(H^0)] + \mathbf{E} \left[\sum_{t=0}^{\infty} \gamma^{t+1} f_{t+1}(H^{t+1}) \middle| H \sim \pi_e \right]$$

$$= \sum_{t=0}^{0} \mathbf{E}[\gamma^t f_t(H^t)] + \mathbf{E} \left[\sum_{t=1}^{\infty} \gamma^t f_t(H^t) \middle| H \sim \pi_e \right]$$

$$= \mathbf{E} \left[\sum_{t=0}^{\infty} \gamma^t f_t(H^t) \middle| H \sim \pi_e \right].$$

B. Doubly Robust Derivation and Proofs

In this appendix we provide an alternate derivation of the DR estimator using control variates. The idea behind control variates is as follows. Suppose that we would like to estimate $\theta := \mathbf{E}[X]$ given a sample of X. The obvious estimator would be $\hat{\theta}_1 := X$. However, if we have a sample of another random variable, Y, with known expected value,

 $\mathbf{E}[Y]$, then the estimator $\hat{\theta}_2 \coloneqq X - Y + \mathbf{E}[Y]$ may have lower variance. Specifically, while $\operatorname{Var}(\hat{\theta}_1) = \operatorname{Var}(X)$, we have that $\operatorname{Var}(\hat{\theta}_2) = \operatorname{Var}(X) + \operatorname{Var}(Y) - 2\operatorname{Cov}(X, Y)$. So, $\hat{\theta}_2$ has lower variance than $\hat{\theta}_1$ if $2\operatorname{Cov}(X, Y) > \operatorname{Var}(Y)$. Often Y is referred to as the *control variate*. Notice that the optimal control variate is $Y \coloneqq X$, since then $\operatorname{Var}(\hat{\theta}_2) = 0$. Furthermore, notice that $\hat{\theta}_2$ remains an unbiased estimator of θ as long as the expected value of Y exists— $\mathbf{E}[\hat{\theta}_2] =$ $\mathbf{E}[X - Y + \mathbf{E}[Y]] = \mathbf{E}[X] - \mathbf{E}[Y] + \mathbf{E}[Y] = \mathbf{E}[X] = \theta$. Control variates have been used before in reinforcement learning to reduce the variance of policy gradient estimates (Bhatnagar et al., 2009), where the control variate was referred to as a *baseline*.

Recall that we have defined the DR estimator in (1) as

$$\begin{aligned} \mathrm{DR}(D) &\coloneqq \underbrace{\sum_{i=1}^{n} \sum_{t=0}^{\infty} \gamma^{t} w_{t}^{i} R_{t}^{H_{i}}}_{X}}_{X} \\ &- \underbrace{\sum_{i=1}^{n} \sum_{t=0}^{\infty} \gamma^{t} \left(w_{t}^{i} \hat{q}^{\pi_{e}} \left(S_{t}^{H_{i}}, A_{t}^{H_{i}} \right) - w_{t-1}^{i} \hat{v}^{\pi_{e}} \left(S_{t}^{H_{i}} \right) \right)}_{Y}. \end{aligned}$$

In this definition the X term is the *per-decision importance* sampling (PDIS) estimator, which is known to be an unbiased and strongly consistent estimator of $v(\pi_e)$ (Precup et al., 2000; Thomas, 2015b). Also, the control variate, Y, is mean zero, i.e., $\mathbf{E}[Y] = 0$. To see why this control variate is reasonable, notice that all of the terms that are multiplied by $\gamma^t w_t^i$ approximately cancel:

$$\hat{q}^{\pi_e}\left(S_t^{H_i}, A_t^{H_i}\right) \approx R_t^{H_i} + \gamma \hat{v}^{\pi_e}\left(S_{t+1}^{H_i}\right).$$

So, Y is a decent approximation of X, and therefore DR(D) will have low variance.

Our derivation of the control variate used by the DR estimator is based on an alternate view of control variates. If we do not know the expected value of the control variate, Y, but we have another random variable, Z, such that $\mathbf{E}[Z] = \mathbf{E}[Y]$, then we can use the unbiased estimator $\hat{\theta}_3 = X - Y + Z$. The variance of this estimator is given by $\operatorname{Var}(\hat{\theta}_3) = \operatorname{Var}(X) + \operatorname{Var}(Y - Z) - 2 \operatorname{Cov}(X, Y - Z)$. So, if $Y \approx X$ and Z has low variance, then this estimator may have lower variance than θ_1 . Technically, this is an ordinary application of control variates using Y - Z as the mean-zero control variate. We derive DR using this alternate view.

We begin with the *per-decision importance sampling* (PDIS) estimator, which is known to be an unbiased and strongly consistent estimator of $v(\pi_e)$ (Precup et al., 2000;

Thomas, 2015b). The PDIS estimator is given by:

$$\text{PDIS}(D) \coloneqq \frac{1}{n} \sum_{i=1}^{n} \sum_{t=0}^{\infty} \rho_t^i \gamma^t R_t^{H_i}.$$

In order to reduce the variance of this estimator we will subtract a control variate that we expect to be highly correlated with the PDIS estimator, and then add back in the expected value of the control variate:

$$\frac{\frac{1}{n}\sum_{i=1}^{n}\sum_{t=0}^{\infty}\rho_{t}^{i}\gamma^{t}R_{t}^{H_{i}}}{\text{PDIS estimator, }X} - \underbrace{\frac{1}{n}\sum_{i=1}^{n}\sum_{t=0}^{\infty}\rho_{t}^{i}\gamma^{t}\hat{r}^{\pi_{e}}(S_{t}^{H_{i}}, A_{t}^{H_{i}}, 0)}{\text{control variate, }Y} + \underbrace{\mathbf{E}\left[\frac{1}{n}\sum_{i=1}^{n}\sum_{t=0}^{\infty}\rho_{t}^{i}\gamma^{t}\hat{r}^{\pi_{e}}(S_{t}^{H_{i}}, A_{t}^{H_{i}}, 0)\right]}{\mathbf{E}[\text{control variate}]=\mathbf{E}[Y]}.$$
(14)

Here we expect the control variate to be similar to the PDIS estimator if the model's reward predictions are accurate, i.e., if $R_t^{H_i} \approx \hat{r}^{\pi_e}(S_t^{H_i}, A_t^{H_i}, 0)$.

If it could be used, (14) would be an extremely lowvariance estimator of $v(\pi_e)$ since X - Y would usually be near-zero and $\mathbf{E}[Y]$ is a constant that is near $v(\pi_e)$. However, \mathbf{E} [control variate] is not known, and so we cannot use (14) directly. Although estimating $\mathbf{E}[Y]$ is nearly as hard as estimating $v(\pi_e)$, it is marginally easier. It is easier because $v(\pi_e)$ uses the unknown transition and reward functions of the MDP to produce the distribution of rewards at each time step, while $\mathbf{E}[Y]$ uses the known approximate model's transition and reward function for the last transition before each reward occurs. We can therefore estimate $\mathbf{E}[Y]$ using an unbiased estimator that typically has lower variance than the control variate. In the alternate view of control variates this new term will be Z:

$$\frac{\frac{1}{n}\sum_{i=1}^{n}\sum_{t=0}^{\infty}\rho_{t}^{i}\gamma^{t}R_{t}^{H_{i}}}{\text{PDIS estimator, }X} - \underbrace{\frac{1}{n}\sum_{i=1}^{n}\sum_{t=0}^{\infty}\rho_{t}^{i}\gamma^{t}\hat{r}^{\pi_{e}}\left(S_{t}^{H_{i}},A_{t}^{H_{i}},0\right)}{\text{control variate, }Y} + \underbrace{\frac{1}{n}\sum_{i=1}^{n}\sum_{t=0}^{\infty}\rho_{t-1}^{i}\gamma^{t}\hat{r}^{\pi_{e}}\left(S_{t}^{H_{i}},0\right)}{Z}.$$
(15)

Here we expect the Z term to have lower variance than the Y term because for each i and t it only depends on actions $A_1^{H_i}, \ldots, A_{t-1}^{H_i}$ and not $A_t^{H_i}$. This is reflected in its use of ρ_{t-1}^i rather than ρ_t^i . Before continuing our derivation we verify that $\mathbf{E}[Y] = \mathbf{E}[Z]$ if Assumption 2 holds:

cause we will show that it is equivalent to (1):

$$\begin{split} \mathbf{E}[Z] = & \mathbf{E}\left[\frac{1}{n}\sum_{i=1}^{n}\sum_{t=0}^{\infty}\rho_{t-1}^{i}\gamma^{t}\hat{r}^{\pi_{e}}\left(S_{t}^{H_{i}},0\right)\right] \\ \stackrel{\text{(a)}}{=} & \mathbf{E}\left[\frac{1}{n}\sum_{i=1}^{n}\sum_{t=0}^{\infty}\rho_{t-1}^{i}\gamma^{t}\frac{\pi_{e}\left(A_{t}^{H_{i}}|S_{t}^{H_{i}}\right)}{\pi_{i}\left(A_{t}^{H_{i}}|S_{t}^{H_{i}}\right)}\hat{r}^{\pi_{e}}\left(S_{t}^{H_{i}},A_{t}^{H_{i}},0\right)\right] \\ & = & \mathbf{E}\left[\frac{1}{n}\sum_{i=1}^{n}\sum_{t=0}^{\infty}\rho_{t}^{i}\gamma^{t}\hat{r}^{\pi_{e}}\left(S_{t}^{H_{i}},A_{t}^{H_{i}},0\right)\right] \\ & = & \mathbf{E}[Y], \end{split}$$

where (a) comes from Lemma 6.

So far, in (15), we have introduced a control variate into PDIS that we expect might reduce the variance of the estimator a little without introducing bias. However, it will still have high variance because Z is a high-variance estimator of $\mathbf{E}[Y]$. To overcome this, we can introduce another control variate into Z to make it a lower-variance estimator of $\mathbf{E}[Y]$. So, we introduce another control variate:

$$\underbrace{\frac{1}{n} \sum_{i=1}^{n} \sum_{t=0}^{\infty} \rho_{t}^{i} \gamma^{t} R_{t}^{H_{i}}}_{X} - \underbrace{\frac{1}{n} \sum_{i=1}^{n} \sum_{t=0}^{\infty} \rho_{t}^{i} \gamma^{t} \hat{r}^{\pi_{e}} \left(S_{t}^{H_{i}}, A_{t}^{H_{i}}, 0\right)}_{Y} }_{Y}$$

$$+ \underbrace{\frac{1}{n} \sum_{i=1}^{n} \sum_{t=0}^{\infty} \rho_{t-1}^{i} \gamma^{t} \hat{r}^{\pi_{e}} \left(S_{t}^{H_{i}}, 0\right)}_{Z} }_{Z}$$

$$- \underbrace{\frac{1}{n} \sum_{i=1}^{n} \sum_{t=0}^{\infty} \rho_{t-1}^{i} \gamma^{t} \hat{r}^{\pi_{e}} \left(S_{t-1}^{H_{i}}, A_{t-1}^{H_{i}}, 1\right)}_{\text{new control variate}, Y'}$$

$$+ \underbrace{\frac{1}{n} \sum_{i=1}^{n} \sum_{t=0}^{\infty} \rho_{t-2}^{i} \gamma^{t} \hat{r}^{\pi_{e}} \left(S_{t-1}^{H_{i}}, 1\right)}_{Z'} .$$

Here $\mathbf{E}[Z'] = \mathbf{E}[Y']$ (although we omit to proof of this claim), Y' is similar to Z and so it serves as a good control variate therefor, and Z' will usually have lower variance than Y' because it uses ρ_{t-2}^i rather than ρ_{t-1}^i . However, now Z' is a high-variance estimator of $\mathbf{E}[Y']$. We therefore introduce a control variate for Z', and this process repeats. This process of introducing control variates eventually terminates when the new control variate is not random. The resulting estimator is (we call this estimator $\mathrm{DR}(D)$ be-

$$DR(D) = \frac{1}{n} \sum_{i=1}^{n} \sum_{t=0}^{\infty} \rho_t^i \gamma^t R_t^{H_i}$$
(16)
$$- \frac{1}{n} \sum_{i=1}^{n} \sum_{t=0}^{\infty} \gamma^t \sum_{\tau=0}^{t} \rho_{\tau}^i \hat{r}^{\pi_e} \left(S_{\tau}^{H_i}, A_{\tau}^{H_i}, t - \tau \right)$$
$$+ \frac{1}{n} \sum_{i=1}^{n} \sum_{t=0}^{\infty} \gamma^t \sum_{\tau=0}^{t} \rho_{\tau-1}^i \hat{r}^{\pi_e} \left(S_{\tau}^{H_i}, t - \tau \right).$$

Next we will combine the \hat{r} terms into \hat{v} and \hat{q} terms to get a more succinct expression. To this end, we will use the property that $\sum_{i=0}^{\infty} \sum_{j=0}^{i} f(i,j) = \sum_{j=0}^{\infty} \sum_{i=j}^{\infty} f(i,j)$ to change the order of the sums over t and τ . We also split γ^{t} into $\gamma^{\tau} \gamma^{t-\tau}$:

$$\begin{aligned} \mathrm{DR}(D) = &\frac{1}{n} \sum_{i=1}^{n} \sum_{t=0}^{\infty} \rho_{t}^{i} \gamma^{t} R_{t}^{H_{i}} \\ &- \frac{1}{n} \sum_{i=1}^{n} \sum_{\tau=0}^{n} \rho_{\tau}^{i} \gamma^{\tau} \sum_{t=\tau}^{\infty} \gamma^{t-\tau} \hat{r}^{\pi_{e}} \left(S_{\tau}^{H_{i}}, A_{\tau}^{H_{i}}, t-\tau \right) \\ &+ \frac{1}{n} \sum_{i=1}^{n} \sum_{\tau=0}^{\infty} \rho_{\tau-1}^{i} \gamma^{\tau} \sum_{t=\tau}^{\infty} \gamma^{t-\tau} \hat{r}^{\pi_{e}} \left(S_{\tau}^{H_{i}}, t-\tau \right). \end{aligned}$$

Next we perform a change of variable using $j = t - \tau$ to replace t:

$$\begin{aligned} \mathrm{DR}(D) &= \frac{1}{n} \sum_{i=1}^{n} \sum_{t=0}^{\infty} \rho_{t}^{i} \gamma^{t} R_{t}^{H_{i}} \\ &- \frac{1}{n} \sum_{i=1}^{n} \sum_{\tau=0}^{\infty} \rho_{\tau}^{i} \gamma^{\tau} \sum_{j=0}^{\infty} \gamma^{j} \hat{r}^{\pi_{e}} \left(S_{\tau}^{H_{i}}, A_{\tau}^{H_{i}}, j \right) \\ &+ \frac{1}{n} \sum_{i=1}^{n} \sum_{\tau=0}^{\infty} \rho_{\tau-1}^{i} \gamma^{\tau} \sum_{j=0}^{\infty} \gamma^{j} \hat{r}^{\pi_{e}} \left(S_{\tau}^{H_{i}}, j \right) \\ &= \frac{1}{n} \sum_{i=1}^{n} \sum_{\tau=0}^{\infty} \rho_{t}^{i} \gamma^{t} R_{t}^{H_{i}} \\ &- \frac{1}{n} \sum_{i=1}^{n} \sum_{\tau=0}^{\infty} \rho_{\tau}^{i} \gamma^{\tau} \hat{q}^{\pi_{e}} \left(S_{\tau}^{H_{i}}, A_{\tau}^{H_{i}} \right) \\ &+ \frac{1}{n} \sum_{i=1}^{n} \sum_{\tau=0}^{\infty} \rho_{\tau-1}^{i} \gamma^{\tau} \hat{v}^{\pi_{e}} \left(S_{\tau}^{H_{i}} \right). \end{aligned}$$

Replacing the variable τ with t and using $w^i_t = \frac{\rho^i_t}{n}$ we get

that:

$$DR(D) = \sum_{i=1}^{n} \sum_{t=0}^{\infty} \gamma^{t} w_{t}^{i} R_{t}^{H_{i}} - \sum_{i=1}^{n} \sum_{t=0}^{\infty} \gamma^{t} \left(w_{t}^{i} \hat{q}^{\pi_{e}} \left(S_{t}^{H_{i}}, A_{t}^{H_{i}} \right) - w_{t-1}^{i} \hat{v}^{\pi_{e}} \left(S_{t}^{H_{i}} \right) \right),$$

which is (1).

The original derivation of the DR estimator (Jiang & Li, 2015) required the horizon to be finite and known. Our derivation makes neither of these assumptions. That is, it allows for infinite or indefinite horizons and for finite horizons where the horizon is not known. If the horizon, L, is finite and known, then one should ensure that the model uses all of the available information, including the known horizon and time step. In the next section we show that if L is finite and known, then our non-recursive definition of the DR estimator is equivalent to the recursive form of (Jiang & Li, 2015).

B.1. Equivalence of DR Definitions

In this section we show that our non-recursive definition of the DR estimator is equivalent to the recursive definition provided by Jiang & Li (2015) when the horizon is finite and known.

Theorem 6. (1) is equivalent to the DR estimator presented by Jiang & Li (2015) if the finite horizon, L, of the MDP is known.

Proof. Jiang & Li (2015) define the DR estimator for a single trajectory (i.e., n = 1) as the last element, X_L , of a sequence, $(X_i)_{i=0}^L$. This sequence is defined by the following recurrence relation. Let $X_0 \coloneqq 0$ and for all $k \in \{1, \ldots, L\}$ let

$$X_{k} \coloneqq \hat{v}^{\pi_{e}} \left(S_{L-k} \right) + \frac{\pi_{e} \left(A_{L-k} | S_{L-k} \right)}{\pi_{1} \left(A_{L-k} | S_{L-k} \right)} \left(R_{L-k} + \gamma X_{k-1} - \hat{q}^{\pi_{e}} \left(S_{L-k}, A_{L-k} \right) \right).$$

As in the definition of DR(D) in (1), Jiang & Li (2015) define the DR estimator for multiple trajectories to be the average of the estimator for each trajectory individually. So, to show that their recursive definition and our definition are equivalent, we need only show that they are equivalent when there is a single trajectory.

Since hereafter in this proof we deal with only a single trajectory, we drop the superscripts that we use to specify the trajectory, i.e., we write ρ_t rather than ρ_t^1 . Also let $\pi_b := \pi_1$ denote the single behavior policy. For further brevity, let

$$\pi_b^e(t) \coloneqq \frac{\pi_e\left(A_t|S_t\right)}{\pi_b\left(A_t|S_t\right)}$$

First, notice that we can rewrite (1) for the single-trajectory finite-horizon setting as:

$$DR(D) = \sum_{t=0}^{L-1} \gamma^{t} \rho_{t} R_{t} - \sum_{t=0}^{L-1} \gamma^{t} \rho_{t} \hat{q}^{\pi_{e}} (S_{t}, A_{t}) + \sum_{t=0}^{L-1} \gamma^{t} \rho_{t-1} \hat{v}^{\pi_{e}} (S_{t})), \qquad (17)$$

since S_L is surely the absorbing state and so R_t , $\hat{q}^{\pi_e}(S_t, A_t)$, and $\hat{v}^{\pi_e}(S_t)$ are all zero for $t \ge L$. To verify that this definition is equivalent to X_L , we will define another sequence, $(Y_i)_{i=1}^L$, such that $X_i = Y_i$ for all $i \in \{1, \ldots, L\}$ and such that $Y_L = \text{DR}(D)$ trivially.

Let

$$Y_{k} := \frac{\sum_{t=L-k}^{L-1} \gamma^{t} \left[\rho_{t} \left(R_{t} - \hat{q}^{\pi_{e}} \left(S_{t}, A_{t} \right) \right) + \rho_{t-1} \hat{v}^{\pi_{e}} \left(S_{t} \right) \right]}{\gamma^{L-k} \rho_{L-k-1}}.$$

Notice that Y_L is identical to (17) since $\gamma^{L-L}\rho_{L-L-1} = 1$. So, all that remains is to show that $Y_k = X_k$ for all $k \in \{1, \ldots, L\}$. We will show this using a proof by induction.

For the base case, k = 1, it is straightforward to verify that $X_1 = Y_1$. For the inductive step we assume the inductive hypothesis that $X_{k-1} = Y_{k-1}$ and show that then $X_k = Y_k$:

$$X_{k} \coloneqq \hat{v}^{\pi_{e}} \left(S_{L-k} \right) + \pi_{b}^{e} (L-k) \left(R_{L-k} + \gamma X_{k-1} - \hat{q}^{\pi_{e}} \left(S_{L-k}, A_{L-k} \right) \right)$$
$$= \hat{v}^{\pi_{e}} \left(S_{L-k} \right) + \pi_{b}^{e} (L-k) \left(R_{L-k} + \gamma Y_{k-1} - \hat{q}^{\pi_{e}} \left(S_{L-k}, A_{L-k} \right) \right).$$

Substituting in the definition of Y_{k-1} and performing algebraic manipulations we have that:

$$X_{k} = \hat{v}^{\pi_{e}} (S_{L-k}) + \pi_{b}^{e} (L-k) R_{L-k} + \frac{\pi_{b}^{e} (L-k)}{\gamma^{L-k} \rho_{L-k}}$$
$$\times \sum_{t=L-k+1}^{L-1} \gamma^{t} \left[\rho_{t} (R_{t} - \hat{q}^{\pi_{e}} (S_{t}, A_{t})) + \rho_{t-1} \hat{v}^{\pi_{e}} (S_{t}) \right]$$
$$- \pi_{b}^{e} (L-k) \hat{q}^{\pi_{e}} (S_{L-k}, A_{L-k}) ,$$

where \times denotes that a line was split into multiple lines (we do not use cross-products anywhere in this paper). Since

$$\frac{\pi^e_b(L-k)}{\rho_{L-k}} = \frac{1}{\rho_{L-k-1}},$$

and by reordering terms, we have that

$$X_{k} = \pi_{b}^{e} (L-k) (R_{L-k} - \hat{q}^{\pi_{e}} (S_{L-k}, A_{L-k})) + \hat{v}^{\pi_{e}} (S_{L-k})$$
$$+ \frac{\sum_{t=L-k+1}^{L-1} \gamma^{t} \left[\rho_{t} (R_{t} - \hat{q}^{\pi_{e}} (S_{t}, A_{t})) + \rho_{t-1} \hat{v}^{\pi_{e}} (S_{t}) \right]}{\gamma^{L-k} \rho_{L-k-1}}$$

Adding one more element to the summation so that it starts at t = L - k, and then explicitly subtracting off this additional term we have that:

$$X_{k} = \pi_{b}^{e}(L-k)(R_{L-k} - \hat{q}^{\pi_{e}}(S_{L-k}, A_{L-k})) + \hat{v}^{\pi_{e}}(S_{L-k})$$

$$+ \frac{\sum_{t=L-k}^{L-1} \gamma^{t} \left[\rho_{t}(R_{t} - \hat{q}^{\pi_{e}}(S_{t}, A_{t})) + \rho_{t-1}\hat{v}^{\pi_{e}}(S_{t}) \right]}{\gamma^{L-k}\rho_{L-k-1}}$$

$$- \frac{\gamma^{L-k}}{\gamma^{L-k}\rho_{L-k-1}} \left[\rho_{L-k}(R_{L-k} - \hat{q}^{\pi_{e}}(S_{L-k}, A_{L-k})) + \rho_{L-k-1}\hat{v}^{\pi_{e}}(S_{L-k}) \right].$$

Canceling several γ and ρ terms, we have that:

$$X_{k} = \frac{\sum_{t=L-k}^{L-1} \gamma^{t} \left[\rho_{t} \left(R_{t} - \hat{q}^{\pi_{e}} \left(S_{t}, A_{t} \right) \right) + \rho_{t-1} \hat{v}^{\pi_{e}} \left(S_{t} \right) \right]}{\gamma^{L-k} \rho_{L-k-1}}$$

=Y_k.

B.2. DR is Unbiased

While Jiang & Li (2015) showed that the DR estimator (with finite horizon) is an unbiased estimator of $v(\pi_e)$, in this section we show that the DR estimator (without assumptions about the horizon) is an unbiased estimator of $v(\pi_e)$.

Theorem 7 (DR – unbiased estimator). If Assumption 2 holds, then $\mathbf{E}[DR(D)] = v(\pi_e)$. *Proof.* This result was shown previously for the known finite horizon setting (Jiang & Li, 2015), but has not been shown before for the other settings. Because we will use some steps of this proof in later proofs, the majority of this proof is relegated to a lemma.

$$\mathbf{E} \left[\mathrm{DR}(D) \right] = \mathbf{E} \left[\frac{1}{n} \sum_{i=1}^{n} \mathrm{DR}_{i}(D) \right]$$
$$\stackrel{\text{(a)}}{=} \frac{1}{n} \sum_{i=1}^{n} v(\pi_{e})$$
$$= v(\pi_{e}),$$

where (a) comes from Lemma 7.

B.3. Conditions for Consistency of DR

In this section we show that the DR estimator is a strongly consistent estimator of $v(\pi_e)$ given mild technical assumptions and that there is only one behavior policy (Theorem 8) or that the importance weights are bounded (Theorem 9).

Assumption 3 (Single behavior policy). For all $(i, j) \in \{1, ..., n\}^2$, $\pi_i = \pi_j$.

Theorem 8 (DR – strongly consistent estimator for one behavior policy). If Assumptions 2 and 3 hold then $DR(D) \xrightarrow{a.s.} v(\pi_e)$.

Proof. This proof is a relatively straightforward application of the law of large numbers.

We have from Lemma 7 that $\mathbf{E}[\mathrm{DR}_i(D)] = v(\pi_e)$ for all $i \in \{1, \ldots, n\}$. By Assumption 3, $\{\mathrm{DR}_i(D)\}_{i=1}^n$ is a set of n independent *and identically distributed* random variables (since $H_i \sim \pi_1$ for all i, and $\mathrm{DR}_i(D)$ only depends on H_i). We can therefore conclude by Khintchine's strong law of large numbers, Theorem 4, that $\mathrm{DR}(D) \xrightarrow{\mathrm{a.s.}} v(\pi_e)$. \Box

Theorem 9 (DR – strongly consistent estimator for many behavior policies). If Assumptions 1 and 2 hold then $DR(D) \xrightarrow{a.s.} v(\pi_e)$.

Proof. We have from Lemma 7 that $E[DR_i(D)] = v(\pi_e)$ for all $i \in \{1, ..., n\}$. However, $\{DR_i(D)\}_{i=1}^n$ is a set of n independent but not necessarily identically distributed random variables, so we cannot apply Khintchine's strong law of large numbers. Instead, we will apply Kolmogorov's strong law of large numbers, which requires each random variable, $DR_i(D)$, to be bounded.

We have that:

$$\begin{aligned} \mathrm{DR}_{i}(D) &= \sum_{t=0}^{\infty} \gamma^{t} \rho_{t}^{i} R_{t}^{H_{i}} - \sum_{t=0}^{\infty} \gamma^{t} \rho_{t}^{i} \hat{q}^{\pi_{e}} \left(S_{t}^{H_{i}}, A_{t}^{H_{i}} \right) \\ &+ \sum_{t=0}^{\infty} \gamma^{t} \rho_{t-1}^{i} \hat{v}^{\pi_{e}} \left(S_{t}^{H_{i}} \right) \\ &= \sum_{t=0}^{\infty} \gamma^{t} \rho_{t}^{i} R_{t}^{H_{i}} \\ &- \sum_{t=0}^{\infty} \gamma^{t} \rho_{t}^{i} \underbrace{\sum_{\tau=0}^{\infty} \gamma^{\tau} \hat{r}^{\pi_{e}} \left(S_{t}^{H_{i}}, A_{t}^{H_{i}}, \tau \right)}_{=:\hat{q}^{\pi_{e}} \left(S_{t}^{H_{i}}, A_{t}^{H_{i}} \right)} \\ &+ \sum_{t=0}^{\infty} \gamma^{t} \rho_{t-1}^{i} \underbrace{\sum_{\tau=0}^{\infty} \gamma^{\tau} \hat{r}^{\pi_{e}} \left(S_{t}^{H_{i}}, \tau \right)}_{=:\hat{v}^{\pi_{e}} \left(S_{t}^{H_{i}} \right)}. \end{aligned}$$

So,

$$|\mathrm{DR}_{i}(D)| \leq 3\beta r_{\max}^{\star} \sum_{t=0}^{L} \gamma^{t} \sum_{\tau=0}^{L} \gamma^{\tau}$$
$$< \infty,$$

since either $L < \infty$ or $\gamma \in [0, 1)$. So, $DR_i(D)$ is bounded above and below and thus we can apply Kolmogorov's strong law of large numbers (Corollary 1) to conclude that $DR(D) \xrightarrow{\text{a.s.}} v(\pi_e)$.

C. Weighted Doubly Robust Proofs

In this appendix we establish two different sets of conditions under which the WDR estimator is a strongly consistent estimator of $v(\pi_e)$. We begin a new assumption: Assumption 4 requires the horizon, L, to be finite, but not necessarily known.

Assumption 4. *L* is finite.

We are now ready to present Theorems 10 and 11, which provide two different sets of assumptions that are sufficient to ensure that the WDR estimator is strongly consistent. The first, Theorem 10 requires that the support of the evaluation policy is a subset of the support of every behavior policy (Assumption 2), that there to be a single behavior policy (Assumption 3), and that the horizon is finite (Assumption 4). Although our proof of Theorem 10 does require Assumption 4, it is not clear to us whether there exists a proof without this assumption.

Theorem 10 (WDR – strongly consistent estimator for one behavior policy, finite horizon). *If Assumptions* 2, 3, and 4 hold then WDR(D) $\xrightarrow{a.s.} v(\pi_e)$.

Proof. First, notice that we can rewrite the WDR estimator as:

$$WDR(D) := \sum_{t=0}^{\infty} \gamma^{t} \sum_{i=1}^{n} \frac{\rho_{t}^{i}}{\sum_{j=1}^{n} \rho_{t}^{j}} R_{t}^{H_{i}}$$
(18)
$$- \sum_{t=0}^{\infty} \gamma^{t} \sum_{i=1}^{n} \frac{\rho_{t}^{i}}{\sum_{j=1}^{n} \rho_{t}^{j}} \hat{q}^{\pi_{e}} \left(S_{t}^{H_{i}}, A_{t}^{H_{i}}\right)$$
$$=: X_{n}$$
$$+ \underbrace{\sum_{t=0}^{\infty} \gamma^{t} \sum_{i=1}^{n} \frac{\rho_{t-1}^{i}}{\sum_{j=1}^{n} \rho_{t-1}^{j}} \hat{v}^{\pi_{e}} \left(S_{t}^{H_{i}}\right).$$
$$=: Y_{n}$$

We have from Lemma 12 that

$$CWPDIS(D) \xrightarrow{\text{a.s.}} \mathbf{E} \left[\sum_{t=0}^{\infty} \gamma^t R_t^H | H \sim \pi_e \right]$$
$$= v(\pi_e), \tag{19}$$

which has been shown before (Thomas, 2015b, Theorem 13). Also by Lemma 12 we have that

$$X_n \xrightarrow{\text{a.s.}} \mathbf{E} \Big[\sum_{t=0}^{\infty} \gamma^t \hat{q}^{\pi_e} \left(S_t^H, A_t^H \right) \Big| H \sim \pi_e \Big], \quad (20)$$

and by Lemma 13 we have that

$$Y_{n} \xrightarrow{a.s.} \mathbf{E} \left[\sum_{t=0}^{\infty} \gamma^{t} \hat{v}^{\pi_{e}} \left(S_{t}^{H} \right) \middle| H \sim \pi_{e} \right]$$

$$= \mathbf{E} \left[\sum_{t=0}^{\infty} \gamma^{t} \sum_{j=0}^{\infty} \gamma^{j} \hat{r}^{\pi_{e}} \left(S_{t}^{H}, j \right) \middle| H \sim \pi_{e} \right]$$

$$= \mathbf{E} \left[\sum_{t=0}^{\infty} \gamma^{t} \sum_{j=0}^{\infty} \gamma^{j} \sum_{\substack{a \in \mathcal{A} \\ e \in \mathcal{A}}} \pi_{e} \left(a | S_{t}^{H} \right) \hat{r}^{\pi_{e}} \left(S_{t}^{H}, a, j \right) \middle| H \sim \pi_{e} \right]$$

$$= \mathbf{E} \left[\sum_{t=0}^{\infty} \gamma^{t} \sum_{j=0}^{\infty} \gamma^{j} \hat{r}^{\pi_{e}} \left(S_{t}^{H}, A_{t}^{H}, j \right) \middle| H \sim \pi_{e} \right]$$

$$= \mathbf{E} \left[\sum_{t=0}^{\infty} \gamma^{t} \hat{q}^{\pi_{e}} \left(S_{t}^{H}, A_{t}^{H} \right) \right] H \sim \pi_{e} \right]$$

$$= \mathbf{E} \left[\sum_{t=0}^{\infty} \gamma^{t} \hat{q}^{\pi_{e}} \left(S_{t}^{H}, A_{t}^{H} \right) \middle| H \sim \pi_{e} \right]. \tag{21}$$

So, by applying Property 3 to (19), (20), and (21) we have that $WDR(D) \xrightarrow{a.s.} v(\pi_e)$.

The second set of conditions that ensure that WDR is strongly consistent is provided in Theorem 11, which requires the importance weights to be bounded (Assumption 1) and the support of the evaluation policy to be a subset of the support of every behavior policy (Assumption 2). Notice that if the sets of states and actions are finite and the horizon is finite, then Assumption 1 holds, and so Theorem 11 means that WDR will be strongly consistent given only Assumption 2.

Theorem 11 (WDR – strongly consistent estimator for many behavior policies). If Assumptions 1 and 2 hold then WDR $(D) \xrightarrow{a.s.} v(\pi_e)$.

Proof. Recall that WDR can be defined as in (18). First we apply Lemma 12 to the CWPDIS(D) term, which uses $f_t(H_i^{t+1}) = R_t^{H_i}$, which is bounded since $|R_t^{H_i}| \le r_{\max}^*$. The result of Lemma 12 is that

$$\operatorname{CWPDIS}(D) \xrightarrow{\text{a.s.}} \mathbf{E} \left[\sum_{t=0}^{\infty} \gamma^{t} R_{t}^{H} | H \sim \pi_{e} \right]$$
$$= v(\pi_{e}). \tag{22}$$

Next we apply Lemma 12 to the X_n term, which uses $f_t(H_i^{t+1}) = \hat{q}^{\pi_e} \left(S_t^{H_i}, A_t^{H_i} \right)$, which is bounded since

$$\left| \hat{q}^{\pi_e} \left(S_t^{H_i}, A_t^{H_i} \right) \right| \leq \begin{cases} \frac{r_{\max}^{\star}}{1 - \gamma} & \text{if } L = \infty \\ Lr_{\max} & \text{otherwise} \end{cases}$$

The result of applying Lemma 12 to X_n is that

$$X_n \xrightarrow{\text{a.s.}} \mathbf{E} \Big[\sum_{t=0}^{\infty} \gamma^t \hat{q}^{\pi_e} \left(S_t^H, A_t^H \right) \Big| H \sim \pi_e \Big]. \quad (23)$$

Lastly, we apply Lemma 13 to the Y_n term, which uses $f_t(H_i^t) = \hat{v}^{\pi_e} \left(S_t^{H_i} \right)$, which is bounded since

$$\left| \hat{v}^{\pi_{e}} \left(S_{t}^{H_{i}} \right) \right| \leq \begin{cases} \frac{r_{\max}^{\star}}{(1-\gamma)} & \text{if } L = \infty \\ Lr_{\max}^{\star} & \text{otherwise} \end{cases}$$

The result of applying Lemma 13 to Y_n is that

$$Y_{n} \xrightarrow{\text{a.s.}} \mathbf{E} \Big[\sum_{t=0}^{\infty} \gamma^{t} \hat{v}^{\pi_{e}} \left(S_{t}^{H} \right) \Big| H \sim \pi_{e} \Big]$$
$$\stackrel{\text{(a)}}{=} \mathbf{E} \Big[\sum_{t=0}^{\infty} \gamma^{t} \hat{q}^{\pi_{e}} \left(S_{t}^{H}, A_{t}^{H} \right) \Big| H \sim \pi_{e} \Big], \qquad (24)$$

where (a) comes from the same derivation that was used in (21). So, by applying Property 3 to (22), (23), and (24) we have that $WDR(D) \xrightarrow{a.s.} v(\pi_e)$.

D. Extended Empirical Studies (WDR)

In this section we provide a detailed description of our experiments comparing the WDR estimator to various importance sampling estimators (IS, PDIS, WIS, CWPDIS), as well as DR and AM. We performed experiments using three domains: ModelFail, ModelWin, and a gridworld. We will describe each domain, then describe the experimental setup, and then present empirical results. All three domains have a finite horizon and use $\gamma = 1.0$.

D.1. The ModelFail Domain

The ModelFail domain was constructed so that the model would fail to converge to the true MDP. One way that this can happen is if the model uses function approximation, so that it cannot represent the true MDP. Another way that this can happen is if there is some partial observability, which is common in real applications. We therefore construct a domain where the true underlying MDP has three states (plus the terminal absorbing state), but where the agent cannot tell the difference between any of the states.

The MDP used by ModelFail is depicted in Figure 3. Although the MDP has three states (denoted by circles) plus the terminal absorbing state (denoted by the double-circle), the agent does not observe which state it is in—it only sees a single state. The agent begins in the left-most state, where it has two actions available. The first action always takes it to the upper state, while the second always takes in to the lower state. In both cases, the agent receives no reward.

At time t = 1, the agent is always in the upper or lower state (although it cannot tell the difference between them and the initial state), and it must select between two possible actions. Both actions always have the same effect—the agent transitions to the terminal absorbing state. However, if the agent was in the upper state, $R_1 = 1$, while $R_1 = -1$ if the agent was in the lower state. The horizon is L = 2since $S_2 = \tilde{s}$ always.

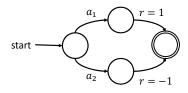


Figure 3: ModelFail MDP.

The behavior policy selects a_1 with probability approximately 0.88 and a_2 with probability approximately 0.12 (these probabilities were chosen arbitrarily by using weights of 1 and -1 with softmax action selection, and were not optimized). The evaluation policy does the opposite—it selects a_1 with probability approximately 0.12 and a_2 with probability approximately 0.88.

Consider what happens when we try to model this MDP based on the observations produced by running the behavior policy to produce an infinite number of trajectories (without trying to infer anything about the true underlying structure of the MDP). Recall that we observe only a single state. First consider the transition dynamics: half of the time either action causes a transition back to the single state, while half of the time the agent transitions to the absorbing state. Next consider the rewards: half of the time the agent receives no reward, with probability 0.88/2 it receives a reward of 1, and with probability 0.12/2 it receives a reward of -1, and these rewards appear completely uncorrelated with the action that was selected (since non-zero rewards occur at time t = 1 and A_1 has no bearing on rewards or state transitions). So, from the model's point of view, the actions have no impact on state transitions or rewards, and so every policy is equally good and will produce an expected return of 0.38, while in reality an optimal policy will produce an expected return of 0.5 and a pessimal policy will produce an expected return of -0.5.

We provided the model with the true horizon, L = 2, so that its predictions of R_t are zero for $t \ge 2$.

D.2. The ModelWin Domain

This domain was constructed so that the approximate model of the MDP would quickly converge to the true MDP, while importance sampling based approaches like DR and WDR would continue to have high variance. Recall from our discussion in Section 6 that DR and WDR will be equal to a simple model-based approach if the approximate MDP is perfect and state transition and rewards are deterministic. To avoid this, the ModelWin domain has stochastic state transitions that cause the (**b**) term in (2) to not necessarily be zero.

The ModelWin MDP is depicted in Figure 4. Unlike the ModelFail domain, the agent observes the true underlying states of the ModelWin MDP, of which there are three, plus a terminal absorbing state (not pictured). The agent always begins in s_1 , where it must select between two actions. The first action, a_1 , causes the agent to transition to s_2 with probability 0.4 and s_3 with probability 0.6. The second action, a_2 , does the opposite: the agent transitions to s_2 with probability 0.6 and s_3 with probability 0.4. If the agent transitions to s_3 it receives a reward of 1, and if it transitions to s_3 it receives a reward of -1. In states s_2 and s_3 , the agent has two possible actions, but both always produce a reward of zero and a deterministic transition back to s_1 . The horizon is set to L = 20, so, $S_{20} = \overset{\infty}{s}$ always.¹⁰

To see why DR and WDR struggle on this domain, consider what happens if the approximate model is perfect and the agent takes action a_1 in state s_1 . In our discussion of

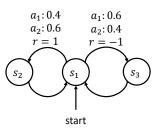


Figure 4: ModelWin MDP.

(2) we concluded that DR and WDR will perform well if $R_1 = q^{\pi_e}(s_1, a_1) - \gamma \hat{v}^{\pi_e}(S')$, where S' is the state that the agent transitions to after taking action a_1 in state s_1 , which is a random variable. Consider the two values that the right side can take, depending on whether $S' = s_2$ or $S' = s_3$. It can be either $\hat{q}^{\pi_e}(s_1, a_1) - \gamma \hat{v}^{\pi_e}(s_2)$ or $\hat{q}^{\pi_e}(s_1, a_1) - \gamma \hat{v}^{\pi_e}(s_3)$. Since $\hat{v}^{\pi_e}(s_2) = \hat{v}^{\pi_e}(s_3)$, these two statements are equal—the prediction of R_1 will be the same regardless of whether the agent transitions to s_2 or s_3 , and so its prediction must sometimes be wrong (since the rewards differ depending on whether the agent transitions to s_2 or s_3). So, term (b) in (2) will not be zero—the control variate used by DR and WDR does not perfectly cancel with the PDIS (or CWPDIS) term. If w_t^i is large, then this will produce high variance. In order to make w_t^i large, we need only make the horizon long and the behavior and evaluation policies dissimilar.

The behavior and evaluation policies both select actions uniformly randomly in states s_2 and s_3 . However, in s_1 the behavior policy takes action a_1 with probability approximately 0.73 and action a_2 with probability approximately 0.27, while the evaluation policy does the opposite—it takes action a_1 with probability approximately 0.27 and action a_2 with probability approximately 0.27 and action a_2 with probability approximately 0.73 (these probabilities come from using softmax action selection with weights of 1 and 0).

As in the ModelFail domain, for the ModelWin domain we provided the approximate model with the true horizon of the MDP, L = 20, so that its predictions of R_t were zero for $t \ge 20$.

D.3. The Gridworld Domain

The third domain that we used was the gridworld domain developed by Thomas (2015b, Section 2.5) for evaluating OPE algorithms. It is a 4×4 gridworld with four actions, L = 100, and deterministic transition and reward functions. This domain was developed specifically for evaluating different OPE methods. Thomas (2015b) proposed five policies, π_1, \ldots, π_5 , that can serve as the behavior and evaluation policies.

¹⁰Technically, implementing the horizon of L = 20 requires the states to be augmented to include the current time step so that state transitions are Markovian. The approximate model is provided with the time step and the horizon.

Although this setup was developed for evaluating OPE methods, it was not developed with DR and WDR in mind (since they were introduced later). Specifically, its use of deterministic state-transition and reward functions means that when the model is accurate, AM, DR, and WDR will all perform similarly (due the the (**b**) term in (2) being near-zero).

We therefore performed experiments with two variants of this gridworld. In the first variant the approximate model was provided with the horizon, L = 100. However, in the second variant we introduced some partial observability by providing the model with the incorrect horizon: L = 101. This has a significant impact for value predictions close to the end of a trajectory because the model incorrectly predicts when the rewards will necessarily be zero. We write *Gridworld-TH* and *Gridworld-FH* to denote the gridworld where the agent is provided with the true horizon and false horizon, respectively.

D.4. Experimental Setup

For each domain we generated n trajectories (for various n) and computed the sample mean squared error between the predictions of the various OPE methods and the true performance of the evaluation policy (estimated using a large number of on-policy Monte-Carlo rollouts). For each value of n and each OPE algorithm, we performed this experiment 128 times and report the average sample mean squared error over these 128 trials. All plots include standard error bars and use logarithmic scales for both the horizontal and vertical axes.

Perhaps surprisingly, it is not obvious how to fairly compare the different OPE algorithms. Clearly IS, PDIS, WIS, and CWPDIS should use all of the trajectories in *D*, since they do not require an approximate model. Similarly, AM should use all of the data to construct an approximate model. However, how should the available data be split for DR, WDR, and the MAGIC estimators? We believe that there are at least three reasonable answers:

- DR, WDR, and MAGIC should be provided with additional trajectories not available to IS, PDIS, WIS, and CWPDIS, and these trajectories should be used to construct an approximate model. This setup would emulate the setting where prior domain knowledge (not necessarily trajectories) can be used to construct an approximate model, which IS, PDIS, WIS, and CWPDIS ignore.
- 2. DR, WDR, and MAGIC should use all of the available data, *D*, to construct an approximate model. They should then reuse this same data to compute their estimates. This approach is reasonable, but the reuse of data invalidates our theoretical guarantees. Still, empirically we find that this approach causes DR, WDR,

and MAGIC to perform at their best.

3. DR, WDR, and MAGIC should partition *D* into two sets. The first set should be used to construct the approximate model, and the second set should be used to compute the DR, WDR, and MAGIC estimates using the approximate model.

Since there is not necessarily a "correct" answer to which way of performing experiments is best, we show our results using both the second and third approach. For each domain, the "full-data" variant uses the second approach while the "half-data" variant uses the third approach, where D is partitioned into two sets of equal size.

Since all of the domains that we use have finite state and action sets, we use a simple maximum-likelihood approximate model. That is, we predict that the probability of transitioning from s to s' given action a is the number of times this transition was observed divided by the number of times action a was taken in state s. If D contains no examples of action a in state s always causes a transition to the terminal absorbing state.

In this appendix, we present empirical results from four previous importance sampling methods, definitions of which can be found in the work of Thomas (2015b, Chapter 3): *importance sampling* (IS), *per-decision importance sampling* (PDIS), *weighted importance sampling* (WIS), and *consistent weighted per-decision importance sampling* (CWPDIS). We also show results for the guided importance sampling methods DR and WDR and the purely modelbased method, AM. The legend used by all of the plots in this appendix is provided in Figure 5.

—— IS	····· PDIS	WIS	– – – CWPDIS
— DR	—— AM		

Figure 5: The legend used by all plots in Appendix D.

D.5. ModelFail Results

Figure 1b in Section 6 depicts the result on the ModelFail domain in the full-data setting. We reproduce this plot in Figure 6. Here the weighted importance sampling methods, WIS and CWPDIS, are obscured by the curve for WDR, while the unweighted importance sampling methods, IS and PDIS, are obscured by the curve for DR. Notice that WDR outperforms AM by orders of magnitude and DR by approximately an order of magnitude. Also notice that even though the approximate model is not accurate, which means that the control variates used by DR and WDR may be poor, the DR and WDR estimators do not perform worse than PDIS and CWPDIS, respectively.

In Figure 7 we reproduce this experiment in the half-data

setting. Since AM does not use any data for importance sampling, in both settings (half-data and full-data) it is identical. Similarly, IS, PDIS, WIS, and CWPDIS do not use an approximate model, so they always use all of the data and are therefore also identical in both settings. However, DR and WDR are not the same—they use half of the data to construct the approximate model and the other half to compute their estimates. This means that, for DR and WDR, the approximate model tends to be worse, and the importance sampling estimate also tends to be worse. As a result, the DR and WDR curves are shifted up slightly. Still, the same general trends are evident—WDR outperforms AM by orders of magnitude and DR by an order of magnitude.

D.6. ModelWin Results

Figure 1c in Section 6 depicts the result of running importance sampling and guided importance sampling methods as well as the approximate model estimator on the Model-Win experimental setup in the full-data setting. We reproduce this plot in Figure 8. Here AM has approximately an order of magnitude lower MSE than all of the other methods, including WDR, and was our motivation for AM and WDR using BIM.

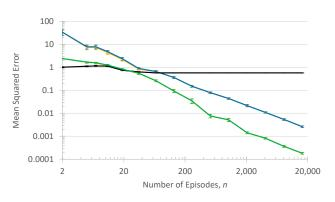
In Figure 9 we reproduce this experiment in the half-data setting. As with the ModelWin setup, this only hurts DR and WDR. When there are few trajectories, it appears to impact DR more than WDR, although this may be due to noise (notice the large standard error bars on the DR curve when n is small.

D.7. Gridworld Results

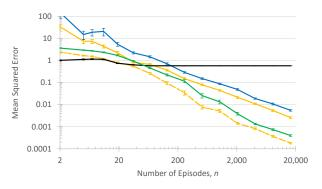
Figure 1a in Section 6 depicts the results of using the fourth gridworld policy, π_4 , as the behavior policy and the fifth, π_5 , as the evaluation policy for the Gridworld-FH domain in the full-data setting. We reproduce it in Figure 10. Notice that WDR outperforms all other methods by at least an order of magnitude.

In Figure 11 we reproduce this experiment in the half-data setting. As before there is little change, except that the DR and WDR curves shift up. WDR remains the best-performing estimator, by approximately an order of magnitude.

Next we reproduced Figures 10 and 11 for Gridworld-TH as opposed to Gridworld-FH. The results are in Figures 12 and 13 respectively. Notice that, when given the true horizon, AM excels. In the full-data setting DR and WDR both lie directly on top of the curve for AM. This makes sense because the transition function and reward function are deterministic, and so, given the way that we constructed our approximate model, both methods degenerate to exactly









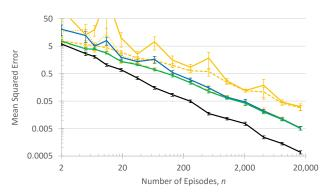


Figure 8: ModelWin, full-data.

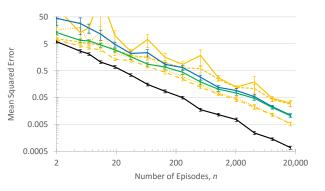


Figure 9: ModelWin, half-data.

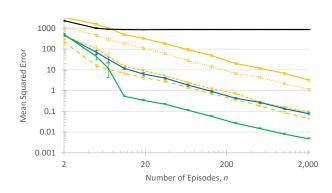


Figure 10: Gridworld-FH, full-data, π_4 behavior policy, π_5 evaluation policy.

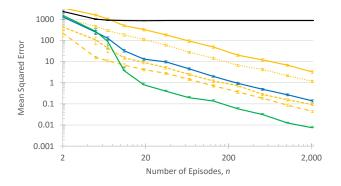


Figure 11: Gridworld-FH, half-data, π_4 behavior policy, π_5 evaluation policy.

AM. In the half-data setting DR and WDR lag slightly behind the curve for AM since they can only use half as much data.

Next we reproduced these four figures using the first gridworld policy, π_1 , as the behavior policy and the second, π_2 , as the evaluation policy. Whereas π_4 and π_5 are nearly deterministic and produce long trajectories, π_1 and π_2 are far from deterministic and tend to produce shorter trajectories. Notably, the behavior policy, π_1 , selects actions uniformly randomly, and so this presents a very different setting for OPE. The results are provided in Figures 14–17. In this example, DR and WDR perform similarly—significantly better than the importance sampling algorithms IS, PDIS, WIS, and CWPDIS, and marginally better than AM given enough data. Also, when the true horizon is provided to the model, DR and WDR again degenerate to AM.

D.8. Summary

The key takeaways from these experiments are that WDR tends to outperform the other importance sampling estimators, IS, PDIS, WIS, and CWPDIS, as well as the guided importance sampling method, DR. None of these methods achieved mean squared errors within an order of magnitude of WDR's across all of our experiments. This shows the power of WDR as a guided importance sampling method.

However, WDR did not always win—in the ModelFail setting, AM outperformed WDR by an order of magnitude. Similar results have been observed by others. For example, in the experiments of Jiang & Li (2015), AM tended to outperform DR (although they did not compare to WDR, since it had not yet been introduced). This motivated our introduction of the BIM estimator as a way to blend together WDR and AM.

Notice that, if the transition function and reward function are deterministic and there is no partial observability (as in the gridworld experiments using the true horizon), then, given the way that we constructed our approximate model, DR and WDR degenerate to AM. This degeneration (which is not bad, but suggests that importance sampling methods are not necessary) would also not occur if the approximate model used function approximation.

Lastly, notice that DR and WDR performed better in the full-data setting than in the half-data setting. This suggests that, in practice, one should use all of the available data both to produce an approximate model and to compute the DR and WDR estimates. Even though this violates the assumptions used by our theoretical guarantees, this does not mean, for example, that MAGIC will not still be a strongly consistent estimator for the application at hand.

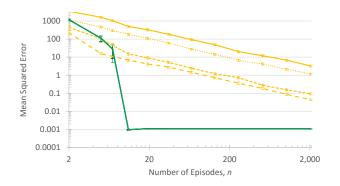


Figure 12: Gridworld-TH, full-data, π_4 behavior policy, π_5 evaluation policy.

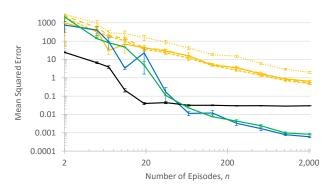


Figure 15: Gridworld-FH, half-data, π_1 behavior policy, π_2 evaluation policy.

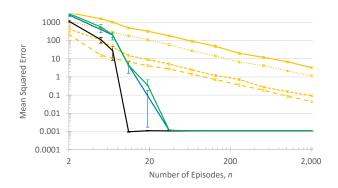


Figure 13: Gridworld-TH, half-data, π_4 behavior policy, π_5 evaluation policy.

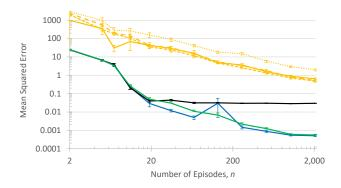


Figure 16: Gridworld-TH, full-data, π_1 behavior policy, π_2 evaluation policy.

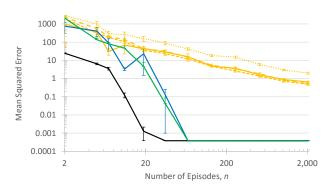
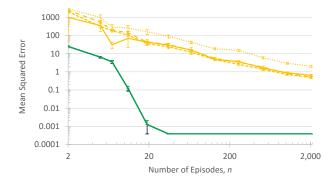


Figure 14: Gridworld-FH, full-data, π_1 behavior policy, π_2 evaluation policy.

Figure 17: Gridworld-TH, half-data, π_1 behavior policy, π_2 evaluation policy.



E. Consistency of BIM

In this appendix we prove Theorem 1, which states that if Assumption 1 holds, there exists at least one $j \in \mathcal{J}$ such that $g^{(j)}(D)$ is a strongly consistent estimator of $v(\pi_e)$, and $\widehat{\mathbf{b}}_n - \mathbf{b}_n \xrightarrow{\text{a.s.}} 0$, and $\widehat{\Omega}_n - \Omega_n \xrightarrow{\text{a.s.}} 0$, then $\text{BIM}(D, \widehat{\Omega}_n, \widehat{\mathbf{b}}_n) \xrightarrow{\text{a.s.}} v(\pi_e)$.

We begin by showing that BIM converges almost surely to $v(\pi_e)$ if it were to use the true Ω_n and \mathbf{b}_n , rather than estimates thereof. Let $j^* \in \mathcal{J}$ be an index such that $g^{(j^*)}(D) \xrightarrow{\text{a.s.}} v(\pi_e)$, which exists by assumption. Let $\mathbf{y} \in \Delta^{|\mathcal{J}|}$ be the weight vector that places a weight of one on $g^{(j^*)}(D)$ and a weight of zero on the other returns, such that $\mathbf{y}^{\mathsf{T}} \mathbf{g}_{\mathcal{J}}(D) = g^{(j^*)}(D) \xrightarrow{\text{a.s.}} v(\pi_e)$. So, by Lemma 3 (which requires that $g^{(j)}(D)$ is uniformly bounded for all $j \in \mathcal{J}$, which holds by Assumption 1 and the fact that rewards and reward predictions are bounded), we have that $\lim_{n\to\infty} \mathrm{MSE}(\mathbf{y}^{\mathsf{T}} \mathbf{g}(D), v(\pi_e)) = 0.$

Recall that $BIM(D, \Omega_n, \mathbf{b}_n)$ uses the weight vector, \mathbf{x}^* that minimizes the MSE:

$$\mathbf{x}^{\star} \in \arg\min_{\mathbf{x}\in\Delta^{|\mathcal{J}|}} \mathrm{MSE}(\mathbf{x}^{\mathsf{T}}\mathbf{g}_{\mathcal{J}}(D), \Omega_n, \mathbf{b}_n).$$

Since $\mathbf{y} \in \Delta^{|\mathcal{J}|}$, we have that for all n

$$MSE((\mathbf{x}^{\star})^{\mathsf{T}}\mathbf{g}_{\mathcal{J}}(D), v(\pi_e)) \leq MSE(\mathbf{y}^{\mathsf{T}}\mathbf{g}_{\mathcal{J}}(D), v(\pi_e)).$$

Since $\lim_{n\to\infty} MSE(\mathbf{y}^{\mathsf{T}}\mathbf{g}_{\mathcal{J}}(D), v(\pi_e)) = 0$ we have that

$$\lim_{\mathbf{M} \to \mathbf{T}} \operatorname{MSE}((\mathbf{x}^{\star})^{\mathsf{T}} \mathbf{g}_{\mathcal{J}}(D), v(\pi_e)) \leq 0,$$

and since MSE is always greater than or equal to zero, we can replace the \leq above with an equality. Since $(\mathbf{x}^*)^{\mathsf{T}}\mathbf{g}_{\mathcal{T}}(D) = \text{BIM}(D, \Omega_n, \mathbf{b}_n)$ this can be rewritten as

 $\lim_{n \to \infty} \text{MSE}(\text{BIM}(D, \Omega_n, \mathbf{b}_n), v(\pi_e)) = 0.$

By Lemma 3 we have that this implies that $BIM(D, \Omega_n \mathbf{b}_n) \xrightarrow{a.s.} v(\pi_e).$

So far we have shown that BIM, when using the true covariance matrix and bias vector, converges almost surely to $v(\pi_e)$. By Lemma 5 we can therefore conclude that if $\hat{\mathbf{b}}_n \mathbf{b}_n \xrightarrow{\text{a.s.}} 0$ and $\hat{\Omega}_n - \Omega_n \xrightarrow{\text{a.s.}} 0$, then $\text{BIM}(D, \hat{\Omega}_n \hat{\mathbf{b}}_n) \xrightarrow{\text{a.s.}} v(\pi_e)$.

F. Derivation of $g^{(j)}(D)$ using WDR

In this appendix we derive a reasonable definition for $g^{(j)}(D)$, the off-policy *j*-step return, when using WDR for the importance sampling estimator. We assume that the reader is familiar with our use of control variates in Appendix B. First, consider what control variate should be added to the *j*-step PDIS or CWPDIS estimator:

$$\sum_{i=1}^n \sum_{t=0}^j \gamma^t w_t^i R_t^{H_i}$$

where the definition of w_t^i determines whether this is PDIS or CWPDIS. Reproducing our arguments from Appendix B, we find that a reasonable definition for $IS^{[0:j]}(D)$ is similar to (16), but with the time index, t, summing only to t = j and using w_t^i terms rather than ρ_t^i terms for generality:

$$IS^{[0:j]}(D) := \sum_{i=1}^{n} \sum_{t=0}^{j} w_{t}^{i} \gamma^{t} R_{t}^{H_{i}}$$

$$- \sum_{i=1}^{n} \sum_{t=0}^{j} \gamma^{t} \sum_{\tau=0}^{t} w_{\tau}^{i} \hat{r}^{\pi_{e}} \left(S_{\tau}^{H_{i}}, A_{\tau}^{H_{i}}, t - \tau \right)$$

$$+ \sum_{i=1}^{n} \sum_{t=0}^{j} \gamma^{t} \sum_{\tau=0}^{t} w_{\tau-1}^{i} \hat{r}^{\pi_{e}} \left(S_{\tau}^{H_{i}}, t - \tau \right).$$
(25)

Notice that this definition is *not* equivalent to what one would get if (1) were modified only so that the sum goes from time t = 0 to t = j, since that definition would include reward predictions beyond R_j in \hat{v} and \hat{q} terms. Instead, this definition is equivalent to the definition of (1) if it were applied to a modified MDP where every episode terminates after R_j is produced.

Next, consider the definition of $AM^{[j:\infty]}(D)$. We might use importance sampling to correct for the distribution of S_j , and the model to predict the remaining rewards:¹¹

$$AM^{[j:\infty]}(D) = \gamma^{j} \sum_{i=1}^{n} w_{j-1}^{i} \hat{v}^{\pi_{e}}(S_{j}^{H_{i}})$$
(26)
$$= \gamma^{j} \sum_{i=1}^{n} w_{j-1}^{i} \sum_{\tau=0}^{\infty} \gamma^{\tau} \hat{r}^{\pi_{e}}(S_{j}^{H_{i}}, \tau).$$

Notice that $AM^{[j:\infty]}$ is not a purely model-based estimator if $j \ge 0$ since it uses importance weights. Furthermore, this use of importance sampling can result in high variance. To partially mitigate this variance, we can introduce a control

¹¹This is just one possible definition of $AM^{[j:\infty]}$. We also experimented with a definition that is purely model based: $AM^{[j:\infty]}(D) \coloneqq \sum_{s \in S} \hat{d}_0(s) \sum_{t=j}^{\infty} \gamma^t \hat{r}^{\pi_e}(s,t)$. Since this definition does not include any importance weights, it does not require an additional control variate. We found that this variant performed similarly to the definition that we present.

variate to get a new definition:

$$\begin{split} \mathrm{AM}^{[j:\infty]}(D) =& \gamma^{j} \sum_{i=1}^{n} w_{j-1}^{i} \sum_{\tau=0}^{\infty} \gamma^{\tau} \hat{r}^{\pi_{e}}(S_{j}^{H_{i}},\tau) \\ &- \gamma^{j} \sum_{i=1}^{n} w_{j-1}^{i} \sum_{\tau=0}^{\infty} \gamma^{\tau} \hat{r}^{\pi_{e}}(S_{j-1}^{H_{i}}, A_{j-1}^{H_{i}},\tau+1) \\ &+ \gamma^{j} \sum_{i=1}^{n} w_{j-2}^{i} \sum_{\tau=0}^{\infty} \gamma^{\tau} \hat{r}^{\pi_{e}}(S_{j-1}^{H_{i}},\tau+1). \end{split}$$

As in our derivation of the DR estimator in Appendix B, we can repeat this process by continuing to add control variates until the control variate is not random to get our final definition of $AM^{[j:\infty]}(D)$:

$$\begin{aligned} \operatorname{AM}^{[j:\infty]}(D) &\coloneqq \gamma^{j} \sum_{i=1}^{n} w_{j-1}^{i} \sum_{\tau=0}^{\infty} \gamma^{\tau} \hat{r}^{\pi_{e}}(S_{j}^{H_{i}}, \tau) \\ &- \gamma^{j} \sum_{k=1}^{j} \sum_{i=1}^{n} w_{j-k}^{i} \sum_{\tau=0}^{\infty} \gamma^{\tau} \hat{r}^{\pi_{e}}(S_{j-k}^{H_{i}}, A_{j-k}^{H_{i}}, \tau+k) \\ &+ \gamma^{j} \sum_{k=1}^{j} \sum_{i=1}^{n} w_{j-k-1}^{i} \sum_{\tau=0}^{\infty} \gamma^{\tau} \hat{r}^{\pi_{e}}(S_{j-k}^{H_{i}}, \tau+k). \end{aligned}$$

Combining the IS and AM definitions to produce a offpolicy j-step return as defined in (3) we have:

$$g^{(j)}(D) := \mathrm{IS}^{[0:j]}(D) + \mathrm{AM}^{[j+1:\infty]}(D)$$

$$= \sum_{i=1}^{n} \sum_{t=0}^{j} w_{t}^{i} \gamma^{t} R_{t}^{H_{i}} + \gamma^{j+1} \sum_{i=1}^{n} w_{j}^{i} \sum_{\tau=0}^{\infty} \hat{r}^{\pi_{e}}(S_{j+1}^{H_{i}}, \tau)$$

$$- \sum_{i=1}^{n} \sum_{t=0}^{j} \gamma^{t} \sum_{\tau=0}^{t} w_{\tau}^{i} \hat{r}^{\pi_{e}} \left(S_{\tau}^{H_{i}}, A_{\tau}^{H_{i}}, t - \tau\right)$$
(a)
$$+ \underbrace{\sum_{i=1}^{n} \sum_{t=0}^{j} \gamma^{t} \sum_{\tau=0}^{t} w_{\tau-1}^{i} \hat{r}^{\pi_{e}} \left(S_{\tau}^{H_{i}}, t - \tau\right)$$
(b)
$$- \underbrace{\gamma^{j+1} \sum_{k=1}^{j+1} \sum_{i=1}^{n} w_{j+1-k}^{i} \sum_{\tau=0}^{\infty} \gamma^{\tau} \hat{r}^{\pi_{e}}(S_{j+1-k}^{H_{i}}, A_{j+1-k}^{H_{i}}, \tau + k)}$$
(c)

$$+\underbrace{\gamma^{j+1} \sum_{k=1}^{j+1} \sum_{i=1}^{n} w_{j-k}^{i} \sum_{\tau=0}^{\infty} \gamma^{\tau} \hat{r}^{\pi_{e}}(S_{j+1-k}^{H_{i}}, \tau+k)}_{(\mathbf{d})}.$$

Notice that the terms (a) and (b) use predictions of rewards up until and including R_j , while the terms (c) and (d) use predictions of rewards beginning with R_{j+1} and going to infinity. So, with algebraic manipulations we can combine (a) and (c) to get

$$\sum_{i=1}^n \sum_{t=0}^j \gamma^t w_t^i \hat{q}^{\pi_e} \left(S_t^{H_i}, A_t^{H_i} \right)$$

and we can combine (b) and (d) to get:

$$\sum_{i=1}^{n} \sum_{t=0}^{j} \gamma^{t} w_{t-1}^{i} \hat{v}^{\pi_{e}} \left(S_{t}^{H_{i}} \right).$$

So, we have that

$$g^{(j)}(D) \coloneqq \sum_{i=1}^{n} \sum_{t=0}^{j} \gamma^{t} w_{t}^{i} R_{t}^{H_{i}} + \sum_{i=1}^{n} \gamma^{j+1} w_{j}^{i} \hat{v}^{\pi_{e}}(S_{j+1}^{H_{i}}) - \sum_{i=1}^{n} \sum_{t=0}^{j} \gamma^{t} \left(w_{t}^{i} \hat{q}^{\pi_{e}} \left(S_{t}^{H_{i}}, A_{t}^{H_{i}} \right) - w_{t-1}^{i} \hat{v}^{\pi_{e}} \left(S_{t}^{H_{i}} \right) \right).$$

$$(27)$$

F.1. Alternate Definition of Off-Policy *j*-Step Return

We experimented with an alternate definition of the offpolicy *j*-step return, $g^{(j)}(D)$, for MAGIC. In this alternate form, the AM component does not use the historical data at all. This results in a definition of $AM^{[j:\infty]}(D)$ that, unlike the definition in (26), does not use any importance weights:

$$\operatorname{AM}^{[j:\infty]}(D) = \sum_{s \in \mathcal{S}} \widehat{d}_0(s) \sum_{t=0}^{\infty} \gamma^{j+t} \widehat{r}^{\pi_e}(s, j+t), \quad (28)$$

where \hat{d}_0 is the approximate model's estimate of the initial state distribution. Since this definition of AM does not use importance weights, it has no need for a control variate. So, the resulting definition of $g^{(j)}(D)$ is:

$$g^{(j)}(D) \coloneqq \mathrm{IS}^{[0;j]}(D) + \mathrm{AM}^{[j+1:\infty]}(D)$$

$$= \sum_{i=1}^{n} \sum_{t=0}^{j} w_{t}^{i} \gamma^{t} R_{t}^{H_{i}} \qquad (29)$$

$$- \sum_{i=1}^{n} \sum_{t=0}^{j} \gamma^{t} \sum_{\tau=0}^{t} w_{\tau}^{i} \hat{r}^{\pi_{e}} \left(S_{\tau}^{H_{i}}, A_{\tau}^{H_{i}}, t - \tau\right)$$

$$+ \sum_{i=1}^{n} \sum_{t=0}^{j} \gamma^{t} \sum_{\tau=0}^{t} w_{\tau-1}^{i} \hat{r}^{\pi_{e}} \left(S_{\tau}^{H_{i}}, t - \tau\right)$$

$$+ \sum_{s \in \mathcal{S}} \widehat{d}_{0}(s) \sum_{t=0}^{\infty} \gamma^{j+t+1} \hat{r}^{\pi_{e}}(s, j+1+t). \quad (30)$$

Notice that (29) and the following two lines are the IS estimator and its control variate as defined in (25), while (30)

is the new definition of $AM^{[j+1:\infty]}(D)$ from (28). Empirically, we found little difference between this definition of $g^{(j)}(D)$ and the definition in (27), which we use in the main body of this paper.

G. Pseudocode

Pseudocode for the MAGIC algorithm is provided in Algorithm 2. It takes as input D, π_e , and an approximate model, all of which are defined in Section 2. It also takes as input \mathcal{J} , which is defined in Section 7, and a positive integer κ , that we have not defined previously. We use κ to denote the number of times the bootstrap algorithm should resample the trajectories. In our experiments we used $\kappa = 200$. In general, it should be made as large as possible given any runtime constraints. Other literature has suggested that it should be chosen to be approximately $\kappa = 2000$ (Efron & Tibshirani, 1993; Davison & Hinkley, 1997).

Line 2 calls for the $|\mathcal{J}| \times |\mathcal{J}|$ matrix, $\widehat{\Omega}_n$, to be computed according to (5).

Line 3 specifies that a structure, D, should be created. This structure will be used to store the bootstrap resamplings, such that D_i is the *i*th resampling of D. That is, D_i is a set of n trajectories and the behavior policies that generated them, sampled with replacement from D (this resampling is done on lines 4–6).

Line 7 calls for the creation of a vector, \mathbf{v} , to store the offpolicy *j*-step return for $j = \infty$ (recall that this is just the WDR estimator) for each bootstrap sample, sorted into ascending order. Lines 8 and 9 then compute the percentile bootstrap 10% confidence interval, [l, u], for the mean of $g^{(\infty)}(D)$, which we ensure includes WDR(D). For our theoretical analysis, we add a line after this that sets

$$l \leftarrow \max\left\{l, \operatorname{WDR}(D) - \xi \sqrt{\frac{\ln(2/\delta)}{2n}}\right\}$$
 (31)

and

$$u \leftarrow \min\left\{l, \operatorname{WDR}(D) + \xi \sqrt{\frac{\ln(2/\delta)}{2n}}\right\},$$
 (32)

where ξ is a bound on the range of $g^{(i)}(D)$. In practice, these lines almost never change the values of l and u and can be ignored.

Lines 10–12 then show how the bias vector can be computed from the already defined terms. Notice that the order of $g^{(\mathcal{J}_j)}(D)$ and l or u does not matter since the bias term in the decomposition of mean squared error is squared. The order that we use facilitates a simple consistency proof for MAGIC. Given that the covariance matrix and bias vector have been approximated, Line 13 sets x to be the solution of a constrained quadratic program (in our experiments we solved this quadratic program using the Gurobi library). Finally, line 14 returns the weighted combination of the different off-policy *j*-step returns (recall that $g_{\mathcal{J}}(D)$ is defined in Section 7).

Algorithm 2 MAGIC(D)

1: Input:

- \mathcal{D} : Historical data.
- π_e : Evaluation policy.
- Approximate model that allows for computation of $\hat{r}^{\pi_e}(s, a, t)$.
- \mathcal{J} : The set of return lengths to consider. The first element, \mathcal{J}_1 , should be -1 and the last, $\mathcal{J}_{|\mathcal{J}|}$, should be ∞ .
- κ : The number of bootstrap resamplings.
- 2: Compute $\hat{\Omega}_n$ according to (5).
- 3: Allocate $D_{(\cdot)}$ so that for all $i \in \{1, \ldots, \kappa\}$, D_i can hold *n* trajectories.
- 4: for i = 1 to κ do
- 5: Load D_i with n uniform random samples drawn from D with replacement.
- 6: end for

7: $\mathbf{v} = \operatorname{sort}\left(g^{(\infty)}(D_{(\cdot)})\right)$

- 8: $l \leftarrow \min \{ WDR(D), \mathbf{v}(\lfloor 0.05n \rfloor) \}$
- 9: $u \leftarrow \max \{ WDR(D), \mathbf{v}(\lceil 0.95n \rceil) \}$
- 10: for j = 1 to $|\mathcal{J}|$ do 11:

$$\widehat{\mathbf{b}}_n(j) \leftarrow \begin{cases} g^{(\mathcal{J}_j)}(D) - u & \text{if } g^{(\mathcal{J}_j)}(D) > u \\ g^{(\mathcal{J}_j)}(D) - l & \text{if } g^{(\mathcal{J}_j)}(D) < l \\ 0 & \text{otherwise.} \end{cases}$$

12: end for

13: $\mathbf{x} \leftarrow \arg\min_{\mathbf{x} \in \Delta^{|\mathcal{J}|}} \mathbf{x}^{\mathsf{T}} [\widehat{\Omega}_n + \widehat{\mathbf{b}}_n \widehat{\mathbf{b}}_n^{\mathsf{T}}] \mathbf{x}$ 14: return $\mathbf{x}^{\mathsf{T}} \mathbf{g}_{\mathcal{J}}(D)$

H. Consistency of MAGIC

In this section we prove Theorem 2, which states that if Assumptions 1 and 2 hold and $\infty \in \mathcal{J}$, then MAGIC(D) $\xrightarrow{\text{a.s.}} v(\pi_e)$. This result follows immediately from Theorem 1 if $\widehat{\Omega}_n - \Omega_n \xrightarrow{\text{a.s.}} 0$ and $\widehat{\mathbf{b}}_n - \mathbf{b}_n \xrightarrow{\text{a.s.}} 0$, since Assumptions 1 and 2 are sufficient to ensure that $g^{(\infty)}(D) =$ WDR(D) $\xrightarrow{\text{a.s.}} v(\pi_e)$. In Appendix H.3 we show that $\widehat{\Omega}_n - \Omega_n \xrightarrow{\text{a.s.}} 0$, and then in Appendix H.4 we show that $\widehat{\mathbf{b}}_n - \mathbf{b}_n \xrightarrow{\text{a.s.}} 0$. However, first we establish two useful properties of the off-policy *j*-step returns.

H.1. Convergence of Off-Policy *j*-Step Return

Recall that the off-policy *j*-step return used by MAGIC is given by:

$$g^{(j)}(D) \coloneqq \sum_{i=1}^{n} \sum_{t=0}^{j} \gamma^{t} w_{t}^{i} R_{t}^{H_{i}} + \sum_{i=1}^{n} \gamma^{j+1} w_{j}^{i} \hat{v}^{\pi_{e}}(S_{j+1}^{H_{i}}) - \sum_{i=1}^{n} \sum_{t=0}^{j} \gamma^{t} \left(w_{t}^{i} \hat{q}^{\pi_{e}} \left(S_{t}^{H_{i}}, A_{t}^{H_{i}} \right) - w_{t-1}^{i} \hat{v}^{\pi_{e}} \left(S_{t}^{H_{i}} \right) \right),$$

which can be written as:

$$g^{(j)}(D) = \sum_{i=1}^{n} \sum_{t=0}^{j} \gamma^{t} w_{t}^{i} X_{t}^{i} + \frac{1}{n} \sum_{i=1}^{n} \hat{v}^{\pi_{e}}(S_{0}^{H_{i}}),$$

where

$$X_{t}^{i} = R_{t}^{H_{i}} - \hat{q}^{\pi_{e}} \left(S_{t}^{H_{i}}, A_{t}^{H_{i}} \right) + \gamma \hat{v}^{\pi_{e}} \left(S_{t+1}^{H_{i}} \right).$$
(33)

Notice that X_t^i is a bounded random variable since rewards and reward predictions are bounded. So, by Lemma 12 we have that

$$\sum_{i=1}^{n} \sum_{t=0}^{j} \gamma^{t} w_{t}^{i} X_{t}^{i} \xrightarrow{\text{a.s.}} \mathbf{E} \left[\sum_{t=0}^{j} \gamma^{t} X_{t} \middle| H \sim \pi_{e} \right].$$
(34)

Also, since $\hat{v}^{\pi_e}(S_0^{H_i})$ is bounded, we have from the Kolmogorov strong law of large numbers that

$$\frac{1}{n}\sum_{i=1}^{n}\hat{v}^{\pi_e}(S_0^{H_i}) \xrightarrow{\text{a.s.}} \mathbf{E}[\hat{v}^{\pi_e}(S_0)].$$
(35)

So, (34) and (35) we have from Property 3 that

$$g^{(j)}(D) \xrightarrow{\text{a.s.}} \mathbf{E} \left[\hat{v}^{\pi_e}(S_0^H) + \sum_{t=0}^j \gamma^t X_t \middle| H \sim \pi_e \right].$$

Let $c_j := \mathbf{E} \left[\hat{v}^{\pi_e}(S_0^H) + \sum_{t=0}^j \gamma^t X_t \middle| H \sim \pi_e \right]$ denote this constant value that $g^{(j)}(D)$ converges to.

H.2. Convergence of Component of Off-Policy *j*-Step Return

Recall from (4) that the off-policy j-step return can be written as:

 $g^{(j)}(D) = \sum_{i=1}^{n} g_i^{(j)}(D),$

where

$$\begin{split} g_i^{(j)}(D) &\coloneqq \left(\sum_{t=0}^j \gamma^t w_t^i R_t^{H_i}\right) + \gamma^{j+1} w_j^i \hat{v}^{\pi_e}(S_{j+1}^{H_i}) \\ &- \sum_{t=0}^j \gamma^t \left(w_t^i \hat{q}^{\pi_e}\left(S_t^{H_i}, A_t^{H_i}\right) - w_{t-1}^i \hat{v}^{\pi_e}\left(S_t^{H_i}\right)\right). \end{split}$$

here we will show that for any i and j, $g_i^{(j)}(D) \xrightarrow{\text{a.s.}} 0$. Notice that $g_i^{(j)}(D)$ can be written as:

$$\begin{split} g_i^{(j)}(D) &= \sum_{t=0}^j \gamma^t \frac{\rho_t^i X_t^i}{\sum_{k=1}^n \rho_t^k} \\ &= \sum_{t=0}^j \gamma^t Y_t^i, \end{split}$$

where X_t^i is as defined in (33), and

$$Y_t^i \coloneqq \frac{\rho_t^i X_t^i}{\sum_{k=1}^n \rho_t^k} \\ = \frac{\frac{1}{n} \rho_t^i X_t^i}{\frac{1}{n} \sum_{k=1}^n \rho_t^k}$$

Since X_t^i and ρ_t^i are bounded, we have that $\lim_{n\to\infty} \frac{1}{n} \rho_t^i X_t^i = 0$. Also, by Lemma 11 and Kolmogorov's strong law of large numbers, we have that $\frac{1}{n} \sum_{k=1}^n \rho_t^k \xrightarrow{\text{a.s.}} 1$. So, $Y_t^i \xrightarrow{\text{a.s.}} 0$ for all t and i. Furthermore, Y_t^i is bounded since $0 \leq \frac{\rho_t^i}{\sum_{k=1}^n \rho_t^k} \leq 1$ and X_t^i is bounded. So, by Property 4, we have that $g_t^{(j)}(D) \xrightarrow{\text{a.s.}} 0$.

H.3. Consistency of $\widehat{\Omega}_n$

Here we establish that $\widehat{\Omega}_n - \Omega_n \xrightarrow{\text{a.s.}} 0$. There are two steps to this result. First we will show that $\lim_{n\to\infty} \Omega_n = 0$ —the true covariance matrix converges to the zero matrix. We then show that $\widehat{\Omega}_n \xrightarrow{\text{a.s.}} 0$ as well, which means that $\widehat{\Omega}_n - \Omega_n \xrightarrow{\text{a.s.}} 0$.

Recall from Appendix H.1 that $g^{(j)}(D) \xrightarrow{a.s.} c_j$. We can write

$$\Omega_{n}(i,j) = \mathbf{E} \left[(g^{(i)}(D) - \mathbf{E}[g^{(i)}(D)])(g^{(j)}(D) - \mathbf{E}[g^{(j)}(D)]) \right]$$

= $\mathbf{E}[Y_{n}],$ (36)

$$\mathbf{E}[I_n],$$

where

$$Y_n \coloneqq \left(g^{(i)}(D) - \mathbf{E}[g^{(i)}(D)]\right) \left(g^{(j)}(D) - \mathbf{E}[g^{(j)}(D)]\right).$$

Recall that $g^{(j)}(D) \xrightarrow{\text{a.s.}} c_j$. By Lemma 2 we therefore have that for all j, $\lim_{n\to\infty} \mathbf{E}[g^{(j)}(D)] = c_j$. So, by the continuous mapping theorem,

$$Y_n \xrightarrow{\text{a.s.}} (c_i - c_i)(c_j - c_j) = 0.$$

So, by applying Lemma 2 to (36) we have that $\lim_{n\to\infty} \Omega_n(i,j) = \lim_{n\to\infty} \mathbf{E}[Y_n] = 0.$

Next we show that $\widehat{\Omega}_n \xrightarrow{\text{a.s.}} 0$. First, recall from Appendix H.2 that for all $j \in \mathcal{J}$ and $k \in \{1, \ldots, n\}$,

$$g_k^{(j)}(D) \xrightarrow{\text{a.s.}} 0.$$

So, by Property 3 we have that $\bar{g}_k^{(j)}(D) \xrightarrow{\text{a.s.}} 0$ as well. So, $g_k^{(j)}(D) - \bar{g}_k^{(j)}(D) \xrightarrow{\text{a.s.}} 0$, and so by Property 3 and the definition of $\widehat{\Omega}_n$, we have that

$$\widehat{\Omega}_n(i,j) \xrightarrow{\text{a.s.}} 0$$

for all $(i, j) \in \mathcal{J}^2$.

H.4. Consistency of $\hat{\mathbf{b}}_n$

Here we show that $\hat{\mathbf{b}}_n - \mathbf{b}_n \xrightarrow{\text{a.s.}} 0$. We have from the definitions of $\hat{\mathbf{b}}_n$, l, and u that:

$$\widehat{\mathbf{b}}_{n}(j) - \mathbf{b}_{n}(j) \leq g^{(\mathcal{J}_{j})}(D) - l - \mathbf{E}[g^{(\mathcal{J}_{j})}(D)] + v(\pi_{e})$$
(37)

and

$$\widehat{\mathbf{b}}_{n}(j) - \mathbf{b}_{n}(j) \ge g^{(\mathcal{J}_{j})}(D) - u - \mathbf{E}[g^{(\mathcal{J}_{j})}(D)] + v(\pi_{e}).$$
(38)

We will show that both of the right hand sides above converge almost surely to zero, which, by Lemma 4, implies that $\hat{\mathbf{b}}_n(j) - \mathbf{b}_n(j)$ converges almost surely to zero as well.

First consider (37). We have from Appendix H.1 that 1) $g^{(\mathcal{J}_j)}(D) \xrightarrow{\text{a.s.}} c_{\mathcal{J}_j}$. So, by Lemma 2 we have that 2) $\lim_{n\to\infty} \mathbf{E}[g^{(\mathcal{J}_j)}(D)] = \mathbf{E}[c_{\mathcal{J}_j}] = c_{\mathcal{J}_j}$. We also have that $u - l \leq \frac{1}{\sqrt{n}}\sqrt{2\xi^2 \ln(2/\delta)}$, by (31) and (32). Since $\text{WDR}(D) \in [l, u]$, we have that

$$|\operatorname{WDR}(D) - l| \le \frac{1}{\sqrt{n}}\sqrt{2\xi^2 \ln(2/\delta)}.$$

Since ξ is a constant, the right side is a sequence of constants (not random variables) that converges to zero. The left side is positive and less than the right, and so it too must converge (surely, not just almost surely) to zero: $\lim_{n\to\infty} |\text{WDR}(D) - l| = 0$. So,

$$\Pr(\lim_{n \to \infty} l = v(\pi_e)) = \Pr(\lim_{n \to \infty} l + \text{WDR}(D) - l = v(\pi_e))$$
$$= \Pr(\lim_{n \to \infty} \text{WDR}(D) = v(\pi_e))$$

$$n \to \infty$$
 =1,

where the last step comes from Theorem 11. This means that 3) $l \xrightarrow{\text{a.s.}} v(\pi_e)$.

Combining 1), 2), and 3), we have that the right side of (37) converges almost surely to zero. This same argument, using the upper bound, u, rather than the lower bound, l, shows that the right side of (38) converges almost surely to zero as well, and so we can conclude.

I. Extended Empirical Studies (MAGIC)

Here we present detailed results concerning the MAGIC estimator. These results will use the same three domains and two experimental setups (full-data and half-data) that were introduced in Appendix D, as well as one additional domain, which we call the *Hybrid* domain. We begin by introducing the Hybrid domain, we then discuss minor changes to the experimental setup and then present results.

I.1. The Hybrid Domain

The purpose of this domain is to showcase a common problem type: domains where early in a trajectory there is partial observability, but as time passes within each trajectory, the partial observability decays. This happens, for example, in robotics applications where there may be some uncertainty about the position or pose of a robot. However, as the trajectory progresses the robot may be able to better localize itself, removing or diminishing the uncertainty.

We emulate this setting by concatenating the ModelFail and ModelWin domains. That is, the agent begins in the ModelFail domain. Whenever it would transition to the absorbing state, it instead transitions to the initial state of the ModelWin domain.

I.2. Experimental Setup

We performed these experiments in the same way as those in Appendix D, except that we compared different estimators. Specifically, we introduce curves for the MAGIC estimator, but remove the curves for the poorly-performing importance sampling estimators, IS, PDIS, WIS, and CW-PDIS. So, the plots contain curves for DR, WDR, AM, and MAGIC. The legend used by all of the plots in this appendix is provided in Figure 18.

Figure 18: The legend used by all plots in Appendix I.

Also, for the hybrid domain we included a curve for *binary MAGIC* (MAGIC-B), which uses $\mathcal{J} = \{-1, \infty\}$. Whereas MAGIC blends between AM and WDR using off-policy *j*step returns of various lengths, binary MAGIC only places weights on AM and WDR. Our comparison to MAGIC-B shows the importance of including the off-policy *j*-step returns rather than merely trying to switch between, or directly weight, AM and WDR.

Lastly, since all of the domains have finite horizons, we used $\mathcal{J} = \{-1, \ldots, L\}$ for MAGIC. This means that it uses all of the possible off-policy *j*-step returns.

I.3. ModelFail Results

Figure 2b in Section 9 depicts the results for the ModelFail domain in the full-data setting. We reproduce this plot in Figure 19. In Figure 20 we show the results for ModelFail in the half-data setting. There is little difference between the plots—in both cases MAGIC properly tracks WDR, so that both WDR and MAGIC outperform AM an DR by at least an order of magnitude for most n.

I.4. ModelWin Results

Figure 2c in Section 9 depicts the results for the ModelWin domain in the full-data setting. We reproduce this plot in Figure 21. In Figure 22 we show the results for ModelFail in the half-data setting. In both cases MAGIC tracks AM, although it drifts away a little as n increases. This suggests that there may be room for improvement in our estimates of Ω_n and \mathbf{b}_n . However, also notice that due to the logarithmic scale, the difference between MAGIC and AM is small in comparison to the distance between MAGIC and DR.

I.5. Gridworld Results

Figures 23 through 30 depict the results for the Gridworld-FH and Gridworld-TH domains in both the full and halfdata settings. The same general trends are visible. First, WDR tends to outperform DR, sometimes by an order of magnitude. Also, MAGIC tends to track WDR, since in these experiments it is usually the best-performing algorithm. Lastly, for the Gridworld-TH, full-data setting, DR, WDR, and MAGIC all degenerate to AM, while in the Gridworld-TH, half-data setting they degenerate to approximately AM using half as much data.

I.6. Hybrid Results

Last, but not least, Figures 31 and 32 show the results on the Hybrid domain in the full-data and half-data settings, respectively. Notice that in MAGIC significantly outperforms all other methods, including WDR and AM. MAGIC also outperforms MAGIC-B, which shows the importance of using off-policy j-step returns for various values of j.

I.7. Summary

Overall, MAGIC acts as desired—it tracks WDR or AM, whichever is better for the application at hand. However, notice that it does not do this perfectly, particularly when there is little data available. This is likely because when there is little data it is difficult to estimate Ω_n , and the confidence interval used when estimating \mathbf{b}_n will be loose. In some cases, even when there is a large amount of data, MAGIC struggles to properly track AM. However, this tends to be when both methods perform well, and may be

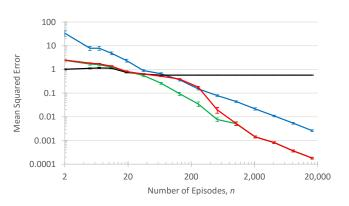
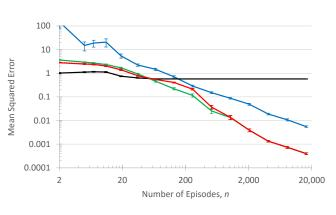
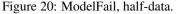


Figure 19: ModelFail, full-data.





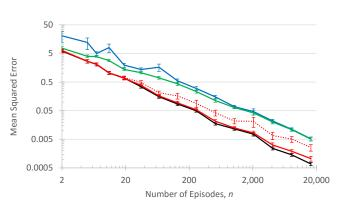
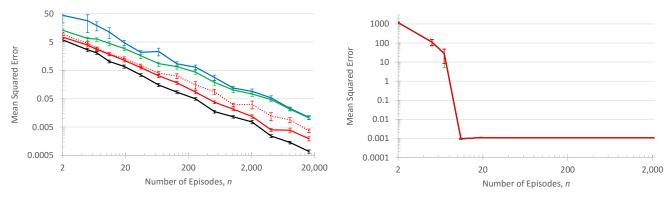
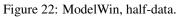


Figure 21: ModelWin, full-data.







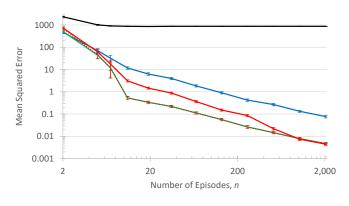


Figure 23: Gridworld-FH, full-data.

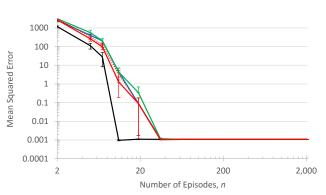
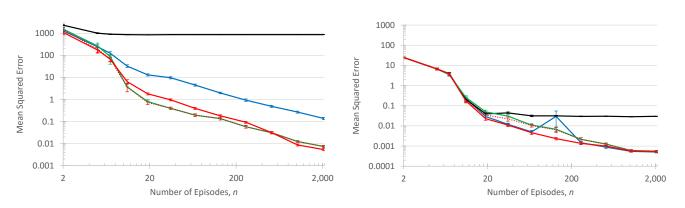


Figure 26: Gridworld-TH, half-data.



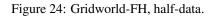
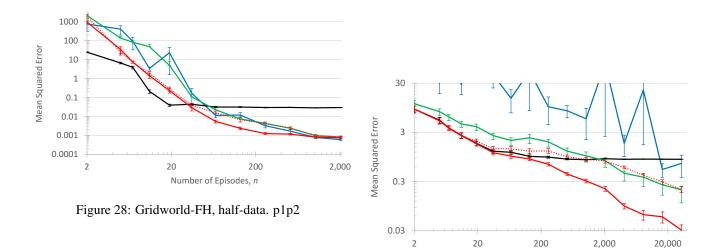
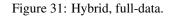
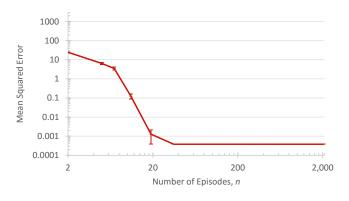


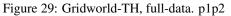
Figure 27: Gridworld-FH, full-data. p1p2

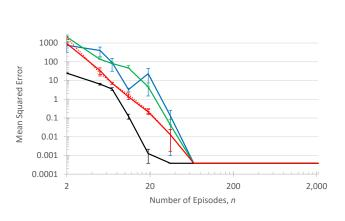




Number of Episodes, n







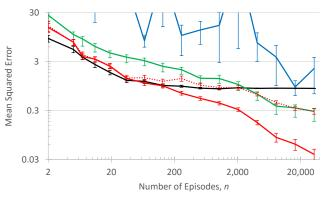


Figure 32: Hybrid, half-data.

Figure 30: Gridworld-TH, half-data. p1p2

due to an increased difficulty of determining which method to favor when they both are improving rapidly with n.

We also showed in Figures 31 and 32 an example where MAGIC outperformed MAGIC-B by an order of magnitude, and all previous methods (including DR) by 2–3 orders of magnitude. This exemplifies 1) the importance of blending between importance sampling methods and purely model-based estimators using off-policy *j*-step returns, as opposed to selecting between or directly weighting WDR and AM and 2) the power of MAGIC relative to existing estimators.

J. Future Work

Several avenues of future work remain. Good performance of MAGIC is contingent on our ability to efficiently estimate Ω_n and \mathbf{b}_n , and so improved estimators for these terms could yield even better performance. For instance, if the sample mean importance weight is near zero, then the importance sampling estimators have high variance that is not captured by the sample covariance matrix that we use.

Another possible avenue of future work would be to consider how MAGIC could be applied when our fundamental assumptions are violated. For example, what should be done if the transition and reward functions of the MDP are nonstationary? Can our estimators be extended to the average reward setting? What should be done if the behavior policies are not known exactly? If the approximate model is not provided initially, but constructed from the same data that is used to produce the DR, WDR, or MAGIC estimates, will DR, WDR, and MAGIC remain strongly consistent estimators? If there are multiple approximate models available, is there a way to detect which one will work best with DR, WDR, and MAGIC?