

Introduction to Natural Language Processing CMPSCI 585, Fall 2007

University of Massachusetts Amherst



Andrew McCallum

Today's Main Points

- Remember (or learn) about probability theory
 - samples, events, tables, counting
 - Bayes' Rule, and its application
 - A little calculus?
 - random variables
 - Bernoulli and Multinomial distributions: the workhorses of Computational Linguistics.
 - Multinomial distributions from Shakespeare.

Probability Theory

- Probability theory deals with predicting how likely it is that something will happen.
 - Toss 3 coins, how likely is it that all come up heads?
 - See phrase "more lies ahead", how likely is it that "lies" is noun?
 - See "Nigerian minister of defense" in email, how likely is it that the email is spam?
 - See "Le chien est noir", how likely is it that the correct translation is "The dog is black"?

Probability and CompLing

- Probability is the backbone of modern computational linguistics... because:
 - Language is ambiguous
 - Need to integrate evidence
- Simple example (which we will revisit later)
 - I see the first word of a news article: "glacier"
 - What is the probability the language is French? English?
 - Now I see the second word: "melange".
 - Now what are the probabilities?

Experiments and Sample Spaces

- *Experiment* (or *trial*)
 - repeatable process by which observations are made
 - e.g. tossing 3 coins
- Observe *basic outcome* from *sample space*, Ω , (set of all possible basic outcomes), e.g.
 - one coin toss, sample space Ω = { H, T };
 basic outcome = H or T
 - three coin tosses, $\Omega = \{ HHH, HHT, HTH, \dots, TTT \}$
 - Part-of-speech of a word, $\Omega = \{ CC_1, CD_2, CT_3, ..., WRB_{36} \}$
 - lottery tickets, $|\Omega| = 10^7$
 - next word in Shakespeare play, $|\Omega| = \text{size of vocabulary}$
 - number of words in your Ph.D. thesis $\Omega = \{0, 1, ..., \infty\}$ discrete, countably infinite
 - length of time of "a" sounds when I said "sample". continuous, uncountably infinite

Events and Event Spaces

- An *event*, A, is a set of basic outcomes, i.e., a subset of the sample space, Ω .
 - Intuitively, a question you could ask about an outcome.
 - $\Omega = \{HHH, HHT, HTH, HTT, THH, THT, TTH, TTT\}$
 - e.g. basic outcome = THH
 - e.g. event = "has exactly 2 H's", A={THH, HHT, HTH}
 - $A=\Omega$ is the certain event, $A=\emptyset$ is the impossible event.
 - For "not A", we write \overline{A}
- A common *event space*, *F*, is the power set of the sample space, Ω . (power set is written 2^{Ω})
 - Intuitively: all possible questions you could ask about a basic outcome.

Probability

- A *probability* is a number between 0 and 1.
 - 0 indicates impossibility
 - 1 indicates certainty
- A probability function, P, (or probability distribution) assigns probability mass to events in the event space, F.
 - $P : F \rightarrow [0,1]$
 - $P(\Omega) = 1$
 - Countable additivity: For disjoint events A_j in F P($\cup_j A_j$) = $\Sigma_j P(A_j)$
- We call P(A) "the probability of event A".
- Well-defined *probability space* consists of
 - sample space Ω
 - event space F
 - probability function P

Probability (more intuitively)

- Repeat an *experiment* many, many times.
 (Let T = number of times.)
- Count the number of *basic outcomes* that are a member of *event* A. (Let C = this count.)
- The ratio C/T will approach (some unknown) but <u>constant</u> value.
- Call this constant "the probability of event A"; write it P(A).

Why is the probability this ratio of counts? Stay tuned! Maximum likelihood estimation at end.

Example: Counting

- "A coin is tossed 3 times. What is the likelihood of 2 heads?"
 - Experiment: Toss a coin three times, $\Omega = \{HHH, HHT, HTH, HTT, THH, THT, TTH, TTT\}$
 - Event: basic outcome has exactly 2 H'sA = {THH, HTH, HHT}
- Run experiment 1000 times (3000 coin tosses)
- Counted 373 outcomes with exactly 2 H's
- Estimated P(A) = 373/1000 = 0.373

Example: Uniform Distribution

- "A *fair* coin is tossed 3 times.
 What is the likelihood of 2 heads?"
 - Experiment: Toss a coin three times, $\Omega = \{HHH, HHT, HTH, HTT, THH, THT, TTH, TTT\}$
 - Event: basic outcome has exactly 2 H's
 A = {THH, HTH, HHT}
- <u>Assume</u> a *uniform distribution* over outcomes
 - Each basic outcome is equally likely
 - $P({HHH}) = P({HHT}) = ... = P({TTT})$
- $P(A) = |A| / |\Omega| = 3 / 8 = 0.375$

Probability (again)

- A *probability* is a number between 0 and 1.
 - 0 indicates impossibility
 - 1 indicates certainty
- A probability function, P, (or probability distribution) distributes probability mass of 1 throughout the event space, F.
 - $P : F \rightarrow [0,1]$
 - $P(\Omega) = 1$
 - Countable additivity: For disjoint events A_j in F P($\cup_j A_j$) = $\Sigma_j P(A_j)$
- The above are axioms of probability theory
- Immediate consequences:

-
$$P(\emptyset) = 0$$
, $P(A) = 1 - P(A)$, $A \subseteq B \rightarrow P(A) \le P(B)$,
 $\Sigma_{a \in \Omega} P(a) = 1$, for a = basic outcome.

Vocabulary Summary

- Experiment
- Sample
- Sample space
- Event

- = a repeatable process
- = a possible outcome
- = all samples for an experiment
- = a set of samples

- Probability distribution
- = assigns a probability to each sample

Uniform
 distribution

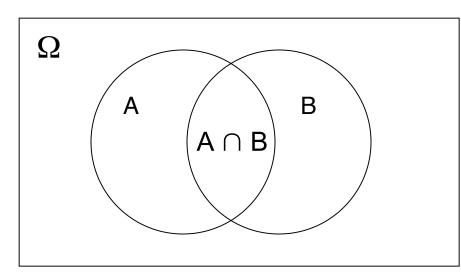
= all samples are equi-probable

Collaborative Exercise

- You roll a fair die, then roll it again. What is the probability that you get the same number from both rolls?
- Explain in terms of event spaces and basic outcomes.

Joint and Conditional Probability

- Joint probability of A and B: P(A ∩ B) is usually written P(A,B)
- Conditional probability of A given B: P(A|B) = P(A,B) P(B)



Updated probability of an event given some evidence

P(A) = *prior probability* of A

P(AIB) = *posterior probability* of A given *evidence* B

Joint Probability Table

What does it look like "under the hood"?

P(precipitation, temperature)

	sun	rain	sleet	snow
10s	0.09	0.00	0.00	0.01
20s	0.08	0.00	0.00	0.02
30s	0.05	0.01	0.01	0.03
40s	0.06	0.03	0.01	0.00
50s	0.06	0.04	0.00	0.00
60s	0.06	0.04	0.00	0.00
70s	0.07	0.03	0.00	0.00
80s	0.07	0.03	0.00	0.00
90s	0.08	0.02	0.00	0.00
100s	0.08	0.02	0.00	0.00

it takes 40 numbers

Conditional Probability Table

What does it look like "under the hood"?

P(precipitation I temperature)

	sun	rain	sleet	snow
10s	0.9	0.0	0.0	0.1
20s	0.8	0.0	0.0	0.2
30s	0.5	0.1	0.1	0.3
40s	0.6	0.3	0.1	0.0
50s	0.6	0.4	0.0	0.0
60s	0.6	0.4	0.0	0.0
70s	0.7	0.3	0.0	0.0
80s	0.7	0.3	0.0	0.0
90s	0.8	0.2	0.0	0.0
100s	0.8	0.2	0.0	0.0

it takes 40 numbers

Two Useful Rules

 Multiplication Rule P(A,B) = P(A|B) P(B)

(equivalent to conditional probability definition from previous slide)

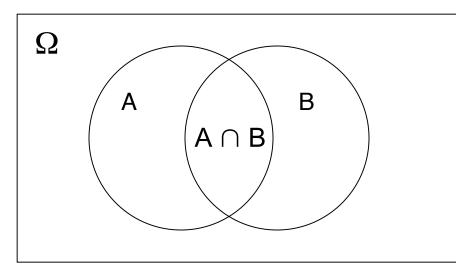
 Total Probability Rule (Sum Rule) P(A) = P(A,B) + P(A,B) or more generally, if B can take on n values P(A) = Σ_{i=1..n} P(A,B_i)

(from additivity axiom)

Bayes Rule

- P(A,B) = P(B,A), since $P(A \cap B) = P(B \cap A)$
- Therefore P(A|B) P(B) = P(B|A) P(A), and thus...
- $P(A|B) = \frac{P(B|A)P(A)}{P(B)}$

"Normalizing constant"



Bayes Rule lets you swap the order of the dependence between events...

calculate P(AIB) in terms of P(BIA).

Reverend Thomas Bayes



1702 - 1761

- Rumored to have been tutored by De Moivre.
- Was elected a Fellow of the Royal Society in 1742 despite the fact that at that time he had no published works on mathematics!
- "Essay towards solving a problem in the doctrine of chances" published in the Philosophical Transactions of the Royal Society of London in 1764.

Same year Mozart wrote his symphony #1 in E-flat.

Independence

- Can we compute P(A,B) from P(A) and P(B)?
- Recall:

P(A,B) = P(B|A) P(A) (multiplication rule)

- We are almost there: How does P(B|A) relate to P(B)?
 P(B|A) = P(B) iff B and A are <u>independent</u>!
- Examples:
 - Two coin tosses
 - Color shirt I'm wearing today, what Bill Clinton had for breakfast.
- Two events A, B are *independent* from each other if P(A,B) = P(A) P(B) Equivalent to P(B) = P(BIA) (if P(A) ≠ 0)
- Otherwise they are dependent.

Joint Probability with Independence

Independence means we need far fewer numbers!

P(precipitation, temperature)

P(precipitation) P(temperature)

	sun	rain	sleet	snow
10s	0.09	0.00	0.00	0.01
20s	0.08	0.00	0.00	0.02
30s	0.05	0.01	0.01	0.03
40s	0.06	0.03	0.01	0.00
50s	0.06	0.04	0.00	0.00
60s	0.06	0.04	0.00	0.00
70s	0.07	0.03	0.00	0.00
80s	0.07	0.03	0.00	0.00
90s	0.08	0.02	0.00	0.00
100s	0.08	0.02	0.00	0.00

	sun 0.5	rain 0.3	sleet 0.05	snow 0.15
10s 20s 30s 40s 50s 60s	0.1 0.1 0.1 0.1 0.1 0.1			
70s 80s	0.1 0.1			
90s	0.1			
100s	0.1			

it takes 40 numbers

it takes 14 numbers

$$P(A_{1}, A_{2}, A_{3}, A_{4}, \dots A_{n}) = P(A_{1} | A_{2}, A_{3}, A_{4}, \dots A_{n}) P(A_{2}, A_{3}, A_{4}, \dots A_{n})$$

$$P(A_{2}, A_{3}, A_{4}, \dots A_{n})$$
Analogous to P(A,B) = P(AIB) P(B).

Andrew McCallum, UMass Amherst

$$P(A_{1}, A_{2}, A_{3}, A_{4}, \dots A_{n}) = P(A_{1} | A_{2}, A_{3}, A_{4}, \dots A_{n}) P(A_{2} | A_{3}, A_{4}, \dots A_{n}) P(A_{3}, A_{4}, \dots A_{n})$$

$$P(A_{1}, A_{2}, A_{3}, A_{4}, \dots A_{n}) = P(A_{1} | A_{2}, A_{3}, A_{4}, \dots A_{n}) P(A_{2} | A_{3}, A_{4}, \dots A_{n}) P(A_{3} | A_{4}, \dots A_{n}) \dots P(A_{n})$$

Furthermore, if $A_1 \dots A_n$ are all independent from each other...

If $A_1 \dots A_n$ are all independent from each other

$$P(A_1, A_2, A_3, A_4, \dots A_n) = P(A_1)$$

$$P(A_2)$$

$$P(A_3)$$

$$\dots$$

$$P(A_n)$$

Example: Two ways, same answer

- "A fair coin is tossed 3 times. What is the likelihood of 3 heads?"
 - Experiment: Toss a coin three times,
 Ω = {HHH, HHT, HTH, HTT, THH, THT, TTH, TTT}
 - Event: basic outcome has exactly 3 H's
 A = {HHH}
- Chain rule P(HHH) = P(H) P(H|H) P(H|HH) $= P(H) P(H) P(H) = (1/2)^3 = 1/8$

• Size of event spaces $P(HHH) = |A| / |\Omega| = 1/8$

Collaborative Exercise

- Suppose one is interested in a rare syntactic construction, parasitic gaps, which occur on average once in 100,000 sentences. Peggy Linguist has developed a complicated pattern matcher that attempts to identify sentences with parasitic gaps. It's pretty good, but its not perfect: if a sentence has a parasitic gap, it will say so with probability 0.95, if it doesn't it will wrongly say so with probability 0.005.
- Suppose the test says that a sentence contains a parasitic gap. What is the probability that this is true?

Finding most likely posterior event

• P(A|B) = P(B|A)P(A) (for example, P("lies"=Noun|"more lies ahead") P(B)

- Want to find most likely A given B, but P(B) is sometimes a pain to calculate...
- arg max_A $\frac{P(B|A)P(A)}{P(B)}$ = arg max_A P(B|A)P(A)

because B is constant while changing A

Random Variables

- A *random variable* is a function $X : \Omega \rightarrow Q$
 - in general $Q=\Re^n$, but more generally simply $Q=\Re$
 - makes it easier to talk about numerical values related to event space
- Random variable is *discrete* if Q is countable.
- Example: coin Q={0,1}, die Q=[1,6]
- Called an *indicator variable* or *Bernoulli trial* if $Q \in \{0,1\}$
- Example:
 - Suppose event space comes from tossing two dice.
 - We can define a random variable X that is the sum of their faces
 - $X: \Omega \rightarrow \{2, ..12\}$

Because a random variable has a numeric range, we can often do math more easily by working with values of the random variable than directly with events.

Probability Mass Function

- $p(X=x) = P(A_x)$ where $A_x = \{a \in \Omega : X(a)=x\}$
- Often written just p(x), when X is clear from context.
 Write X ~ p(x) for "X is distributed according to p(x)".
- In English:
 - Probability mass function, p...
 - maps some value x (of random variable X) to...
 - the probability random variable X taking value x
 - equal to the probability of the event A_x
 - this event is the set of all basic outcomes, a, for which the random variable X(a) is equal to x.
- Example, again:
 - Event space = roll of two dice; e.g. a=<2,5>, $|\Omega|$ =36
 - Random variable X is the sum of the two faces
 - $p(X=4) = P(A_4), A_4 = \{<1,3>, <2,2>, <3,1>\}, P(A_4) = 3/36$

Random variables will be used throughout the *Introduction to Information Theory*, coming next class.

Expected Value

- ... is a weighted average, or mean, of a random variable $E[X] = \sum_{x \in X(\Omega)} x \cdot p(x)$
- Example:
 - X = value of one roll of a fair six-sided die: E[X] = (1+2+3+4+5+6)/6 = 3.5
 - X = sum of two rolls...
 E[X] = 7
- If Y ~ p(Y=y) is a random variable, then any function g(Y) defines a new random variable, with *expected value* E[g(Y)] = Σ_{y∈Y(Ω)} g(y) · p(y)
- For example,
 - let g(Y) = aY+b, then E[g(Y)] = a E[Y] + b
 - E[X+Y] = E[X] + E[Y]
 - if X and Y are independent, E[XY] = E[X] E[Y]

Variance

- Variance, written σ^2
- Measures how consistent the value is over multiple trials
 - "How much on average the variable's value differs from the its mean."
- $Var[X] = E[(X-E[X])^2]$
- Standard deviation = $\sqrt{Var[X]} = \sigma$

Joint and Conditional Probabilities with Random Variables

- Joint and Conditional Probability Rules
 - Analogous to probability of events!
- Joint probability p(x,y) = P(X=x, Y=y)
- Marginal distribution p(x) obtained from the joint p(x,y) $p(x) = \Sigma_y p(x,y)$ (by the total probability rule)
- Bayes Rule
 p(x|y) = p(y|x) p(x) / p(y)
- Chain Rule

p(w,x,y,z) = p(z) p(y|z) p(x|y,z) p(w|x,y,z)

Parameterized Distributions

- Common probability mass functions with same mathematical form...
- ... just with different constants employed.
- A family of functions, called a *distribution*.
- Different numbers that result in different members of the distribution, called parameters.
- p(a;b)

Binomial Distribution

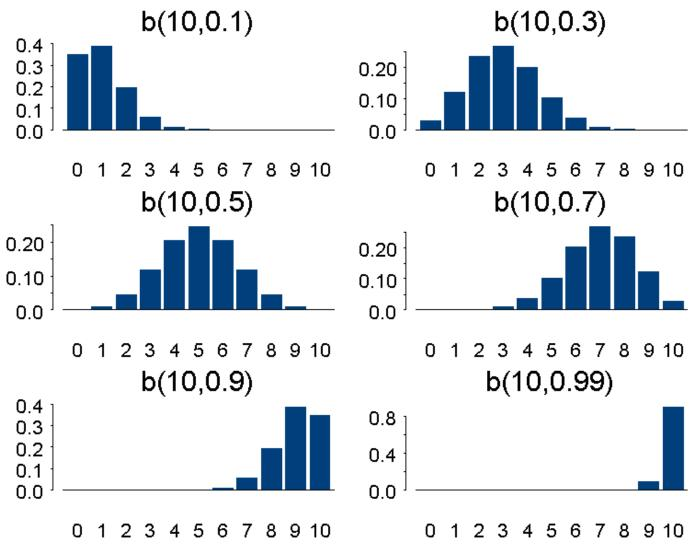
- A discrete distribution with *two* outcomes $\Omega = \{0, 1\}$ (hence *bi*-nomial)
- Make *n* experiments.
- "Toss a coin *n* times."
- Interested in the probability that r of the n experiments yield 1.
- Careful! It's not a *uniform* distribution. (q = prob of H)

•
$$p(R = r \mid n, q) = {\binom{n}{r}} q^r (1 - q)^{n - r}$$

where ${\binom{n}{r}} = \frac{n!}{(n - r)!r!}$

Pictures of Binomial Distribution

binomial (n,q):



Multinomial Distribution

- A discrete distribution with *m* outcomes $\Omega = \{0, 1, 2, \dots m\}$
- Make *n* experiments.
- Examples: "Roll a *m*-sided die *n* times."
 "Assuming each word is independent from the next, generate an *n*-word sentence from a vocabulary of size *m*."
- Interested in the probability of obtaining counts
 c = c₁, c₂, ... c_m from the n experiments.

$$p(\mathbf{c} \mid n, \mathbf{q}) = \left(\frac{n!}{c_1! c_2! \dots c_m!}\right) \prod_{i=1..m} (q_i)^{c_i}$$

Unigram language model

Parameter Estimation

- We have been assuming that P is given, but most of the time it is unknown.
- So we <u>assume</u> a parametric family of distributions and <u>estimate</u> its parameters...
- ...by finding parameter values most likely to have generated the observed data (*evidence*).
- ...treating the parameter value as a random variable!

Not the only way of doing parameter estimation. This is *maximum likelihood* parameter estimation.

Maximum Likelihood Parameter Estimation Example: Binomial

- Toss a coin 100 times, observe *r* heads
- Assume a binomial distribution
 - Order doesn't matter, successive flips are independent
 - One parameter is q (probability of flipping a head)
 - Binomial gives p(r|n,q). We know r and n.
 - Find arg $max_q p(r|n, q)$

Maximum Likelihood Parameter Estimation Example: Binomial

- Toss a coin 100 times, observe *r* heads
- Assume a binomial distribution
 - Order doesn't matter, successive flips are independent
 - One parameter is q (probability of flipping a head)
 - Binomial gives p(r|n,q). We know r and n.
 - Find arg max_q p(r|n, q)

(Notes for board) likelihood = $p(R = r \mid n, q) = \binom{n}{r} q^r (1-q)^{n-r}$ log - likelihood = $L = \log(p(r \mid n, q)) \propto \log(q^r (1-q)^{n-r}) = r \log(q) + (n-r) \log(1-q)$ $\frac{\partial L}{\partial q} = \frac{r}{q} - \frac{n-r}{1-q} \Rightarrow r(1-q) = (n-r)q \Rightarrow q = \frac{r}{n}$ Our familiar ratio-of-counts

is the maximum likelihood estimate!

Binomial Parameter Estimation Examples

- Make 1000 coin flips, observe 300 Heads
 P(Heads) = 300/1000
- Make 3 coin flips, observe 2 Heads
 P(Heads) = 2/3 ??
- Make 1 coin flips, observe 1 Tail
 - P(Heads) = 0 ???
- Make 0 coin flips
 - P(Heads) = ???
- We have some "prior" belief about P(Heads) before we see any data.
- After seeing some data, we have a "*posterior*" belief.

Maximum A Posteriori Parameter Estimation

• We've been finding the parameters that maximize

p(data|parameters),

not the parameters that maximize

- p(parameters|data) (parameters are random variables!)

• p(q|n,r) = p(r|n,q) p(q|n) = p(r|n,q) p(q)p(r|n) constant

• And let
$$p(q) = 2 q(1-q)$$

Maximum A Posteriori Parameter Estimation Example: Binomial

posterior =
$$p(r \mid n, q) p(q) = \binom{n}{r} q^r (1 - q)^{n-r} (2q(1 - q))$$

log - posterior = $L \propto \log(q^{r+1}(1 - q)^{n-r+1}) = (r+1)\log(q) + (n - r + 1)\log(1 - q)$
 $\frac{\partial L}{\partial q} = \frac{(r+1)}{q} - \frac{(n - r + 1)}{1 - q} \Rightarrow (r+1)(1 - q) = (n - r + 1)q \Rightarrow q = \frac{r+1}{n+2}$

Bayesian Decision Theory

• We can use such techniques for choosing among models:

– Which among several models best explains the data?

Likelihood Ratio

 P(model1 | data) = P(data|model1) P(model1)
 P(model2 | data) = P(data|model2) P(model2)

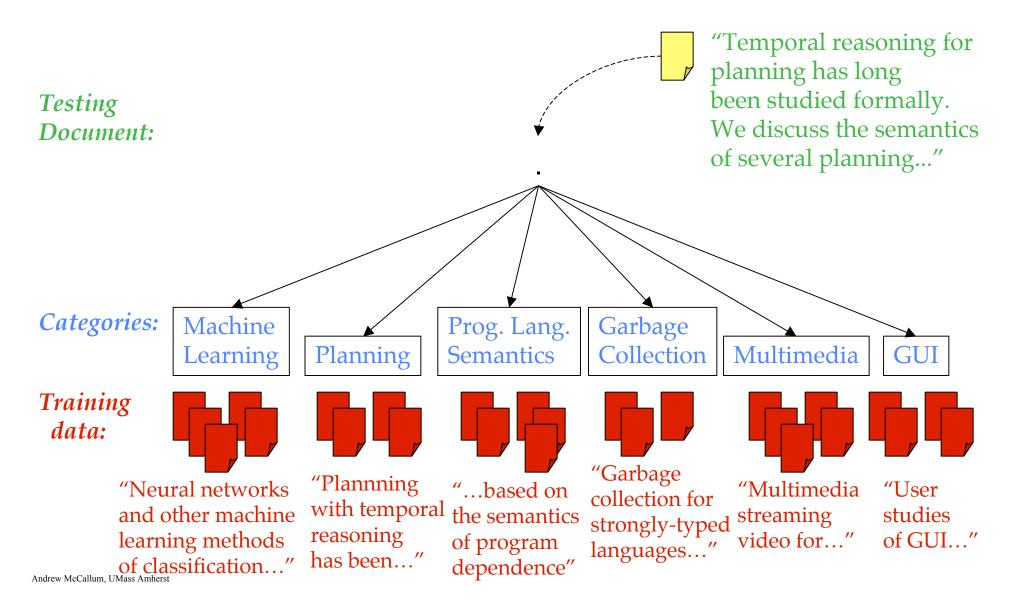
...back to our example: French vs English

- p(French | glacier, melange) versus p(English | glacier, melange) ?
- We have real data for
 - Shakespeare's Hamlet
 - Charles Dickens' Oliver Twist
- p(Hamlet | "hand", "death")
 p(Oliver | "hand", "death")

Continuing Homework Assignment?

- EC for whatever you hand in by tonight.
- For next week:
 - More time to create your own grammar
 - Modify parser to keep trace, and print parse trees
 - Try an additional grammar of your own creation, and investigate ambiguities
 - Work in small teams!

Document Classification with Probabilistic Language Modeling



A Probabilistic Approach to Classification: "Naïve Bayes"

Pick the most probable class, given the evidence:

